
# LMS LOCOMOTIVES

# PART 1 Standard Classes

LENS OF SUTTON ASSOCIATION List 22 (Issue 2 November 2009)



LMS 9673 circa 1930s (24445)

# THE LENS OF SUTTON ASSOCIATION

# LMS Locomotives Part 1 The Standard Classes

This catalogue lists the Standard LMS steam locomotive classes The order of data for each entry is as follows:

Negative number, locomotive number, locomotive name if applicable, date if known, aspect of locomotive in the photograph (right or left; ¾, broadside or head on; front or rear), location if known, any other relevant comment, eg livery

# **FOWLER Class 3 2-6-2T**




# 40054 at Clapham Junction c1954 (23052)

23000	LMS	15520 early 30's L3/4f shed view
23001	LMS	15527 early 30's R3/4f inside roundhouse
23002	LMS	15530 early 30's L3/4f Kentish Town Shed
24447	LMS	15532 early 30's L3/4f St.Pancras Station, heading local passenger
23003	LMS	15550 early 30's L3/4f shed view
23004	LMS	15552 early 30's L3/4f shed view
23005	LMS	2 late 30's L3/4f shed view
23006	LMS	3 late 30's R3/4f shed view; Copy
23007	LMS	3 c1935 R3/4f shed view
23008	LMS	10 c1947 R3/4f Watford Junction
23009	LMS	16 c1947 R3/4f Walsall Shed
23010	LMS	16 late 30's R3/4f shed view
23011	LMS	17 18.8.35 R3/4f Walsall Shed
23012	LMS	17 c1947 R3/4f Walsall Shed
23013	LMS	22 late 40's L3/4f station view, running bunker first on local passenger
23014	LMS	22 late 40's R3/4f Cricklewood Shed
23015	LMS	22 late 30's L3/4f Kentish Town Shed
23016	LMS	23 late 30's L3/4f shed view
23017	LMS	24 late 30's L3/4f Kentish Town Shed

```
23018 LMS 25 late 40's L3/4f lineside view, piloting Fowler 2-6-4T
23019 LMS 26 late 30's L3/4f Kentish Town Shed
23020 LMS 29 late 40's L3/4f St Pancras Station, heading ecs
23021 LMS 31 late 40's L3/4f Kentish Town Shed
23022 LMS 34 late 30's L3/4f Kentish Town Shed
23023 LMS 35 c1935 L3/4f Kentish Town Shed
23024 LMS 36 c1935 L3/4f Kentish Town Shed
23025 LMS 38 late 30's L3/4f St Pancras Station, heading ecs
23026 LMS 38 c1935 L3/4f Kentish Town Shed
23027 LMS 40 late 30's L3/4f shed view
23028 LMS 43 late 30's L3/4f shed view
23029 LMS 52 late 30's RHS shed view
23030 LMS 53 late 30's L3/4f Derby Shed, ex-Works
23031 LMS 54 late 40's L3/4r Sutton Park Station, heading local passenger
23032 LMS 54 26.5.35 L3/4f Bushbury Shed
23033 BR 40003 c1959 L3/4f Willesden Shed, stored
23034 BR 40007 c1959 R3/4f Willesden Shed, stored
23035 BR 40010 c1962 L3/4f Willesden Shed
23036 BR 40016 c1960 L3/4f Willesden Shed
23037 BR 40019 c1959 R3/4f Willesden Shed, stored
23038 BR 40020 c1959 L3/4f shed view
23039 BR 40020 c1949 L3/4f Willesden Shed
23040 BR 40022 c1954 R3/4f shed view
24510 BR 40028 c1954 R3/4f station view, heading short van train (Frank Saunders)
23041 BR 40028 c1958 R3/4f Stewarts Lane Shed
23042 BR 40030 c1954 L3/4f shed view
23043 BR 40030 c1954 L3/4f shed view
23044 BR 40042 c1962 R3/4f Willesden Shed, stored
23045 BR 40045 c1954 L3/4r Willesden Shed
23046 BR 40047 c1954 L3/4f Willesden Shed
23047 BR 40049 c1960 R3/4f carriage sidings
23048 BR 40049 c1954 L3/4f Willesden Shed
23049 BR 40050 c1954 R3/4f carriage sidings
23050 BR 40050 c1960 L3/4f Willesden Shed, stored
23051 BR 40053 c1960 R3/4f Willesden Shed, stored
23052 BR 40054 c1954 R3/4f Clapham Junction, with single coach
23053 BR 40060 c1954 L3/4r Euston Station
23054 BR 40060 c1959 L3/4f Willesden Shed, stored
24451 BR 40064 c1960 L3/4f Kentish Town Shed, stored
23055 BR 40066 c1954 R3/4f Willesden Shed
23056 BR 40066 c1959 L3/4f Willesden Shed, stored
23057 BR 40069 c1959 LHS Willesden Shed
23058 BR 40069 c1959 L3/4f Willesden Shed, stored
```

# **STANIER Class 3 2-6-2T**

```
23059 LMS 78 late 40's L3/4f shed view
23060 LMS 83 late 40's L3/4f Kensington Olympia
23061 LMS 87 late 30's RHS shed view
23062 LMS 97 late 40's R3/4r shed view, possibly Saltley
23063 LMS 98 late 30's L3/4f station view (blurred negative)
23064 LMS 111 late 30's L3/4f Nottingham Midland
23065 LMS 117 late 40's L3/4r Streetley Station
```



#### LMS 97 circa late 1940s (23062)

- 23066 LMS 118 c1948 L3/4f shed view
- 23067 LMS 142 late 40's L3/4f lineside, running bunker first heading local passenger
- 23068 LMS 149 late 40's R3/4f shed view
- 23069 LMS 158 late 30's L3/4f station view
- 23070 LMS 163 late 40's R3/4f possibly Nottingham Shed
- 23071 LMS 183 late 40's L3/4f in goods yard
- 23072 LMS 186 late 30's L3/4f shed view
- 23073 BR 40087 c1952 L3/4f Willesden Shed
- 24452 BR 40096 c1959 LHS shed view
- 24453 BR 40120 c1954 L3/4f shed view
- 23074 BR 40148 c1950 L3/4f fitted with large boiler, station view
- 23075 BR M161 c1948 L3/4r shed view, 'British Railways' on tank sides
- 65119 BR 40163 c1951/2 L3/4f Bath Green Park, awaiting departure on local formed of Maunsell stock (EB Trotter)
- 24511 BR 40171 c1960/1 L3/4f Templecombe Shed (Frank Saunders)
- 23076 BR 40173 c1954 R3/4f shed view
- 23077 BR 40182 c1954 L3/4f Leicester (Midland)

# **FOWLER 2P 4-4-0**

- 23078 LMS 564 late 40's L3/4f Derby Shed
- 23079 LMS 567 late 30's R3/4f station view, possibly Nottingham
- 23080 LMS 569 late 30's R3/4f station view on S & D section
- 23081 LMS 569 late 30's L3/4f Bournemouth West
- 23082 LMS 577 late 30's R3/4f shed view
- 23083 LMS 579 late 30's R3/4f shed view
- 23084 LMS 601 late 30's R3/4f station view, possibly Nottingham
- 23085 LMS 629 late 30's R3/4f lineside on passenger train
- 23086 LMS 631 c1930 L3/4f Bath Green Park Shed
- 23087 LMS 633 late 30's L3/4f Bournemouth West
- 23088 LMS 635 late 30's R3/4f Bath Green Park Shed
- 23089 LMS 638 late 30's R3/4f shed view
- 23090 LMS 650 late 30's L3/4f shed view
- 23091 LMS 652 late 40's L3/4f shed view
- 23092 LMS 656 late 40's L3/4f shed view
- 23093 LMS 661 early 30's R3/4f shed view
- 23094 LMS 663 late 30's L3/4f Hurlford Shed

```
23095 LMS 674 3.11.35 R3/4f Derby Shed
```

- 23096 LMS 697 late 30's L3/4f lineside, on S & D passenger train
- 23097 LMS 697 early 30's R3/4f shed view
- 23098 LMS 698 early 30's R3/4f shed view
- 23099 LMS 700 late 30's L3/4f shed view
- 23100 LMS 700 late 40's R3/4f Bournemouth West
- 24512 BR 40564 c1954 R3/4f Evercreech Junction, piloting BR 4-6-0 on passenger (Frank Saunders)
- 23101 BR 40564 c1960 R3/4f Templecombe Shed
- 23102 BR 40568 c1958 L3/4f Templecombe Shed
- 24513 BR 40569 c1960/1 R3/4f Templecombe Shed (Frank Saunders)
- 23103 BR 40601 c1960 L3/4f Bath Green Park Shed



**40634 at Blandford Forum circa 1960 (23105)** 

- 23104 BR 40634 c1954 L3/4f station view, on S & D passenger train
- 23105 BR 40634 c1960 R3/4f Blandford Forum, on southbound S & D local train
- 24514 BR 40652 c1959/60 R3/4f Evercreech Junction, piloting BR 4-6-0 on passenger (Frank Saunders)
- 24454 BR 40669 c1961 R3/4f Ardrossan Shed, stored
- 23106 BR 40675 c1952/3 L3/4f Derby Shed, ex-works
- 65112 BR 60696 27.8.51 R3/4f Evercreech Jt? Lined BR black (EB Trotter)
- 24515 BR 40696 c1960 L3/4f Bath Green Park Shed (Frank Saunders)
- 24516 BR 40696 c1959/60 R3/4f Shepton Mallet Station, on northbound local passenger (Frank Saunders)
- 23107 BR 40697 c1954 L3/4f Bath Green Park Shed
- 24517 BR 40700 c1960 L3/4f Shepton Mallet Station, piloting BR 4-6-0 on northbound passenger (Frank Saunders)
- 24491 BR 40700 c1960 L3/4f Bath Green Park Shed (G Hine)

# FOWLER 4P Compound 4-4-0

- 23108 LMS 905 early 30's R3/4f shed view
- 23109 LMS 906 early 30's L3/4f shed view
- 23110 LMS 918 late 30's R3/4f Aberdeen
- 23111 LMS 921 early 30's R3/4f Station view (Scotland)
- 23112 LMS 923 early 30's R3/4f shed view
- 23113 LMS 925 early 30's RHS Nottingham Midland
- 23114 LMS 926 early 30's R3/4f station view



# LMS 1061 circa early 1930s (23133)

- 23115 LMS 927 late 30's R3/4f shed view
- 23116 LMS 927 early 30's R3/4f Nottingham Midland
- 23117 LMS 928 late 30's L3/4f shed view
- 23118 LMS 935 early 30's R3/4f Derby Shed
- 23119 LMS 935 late 30's R3/4f Derby Shed
- 23120 LMS 1045 early 30's L3/4f station view
- 23121 LMS 1045 late 40's R3/4f lineside, on express entering Station
- 23122 LMS 1048 late 40's LHS Derby Shed, ex-works
- 23123 LMS 1049 early 30's L3/4f shed view
- 23124 LMS 1050 late 40's R3/4f station view
- 23125 LMS 1050 late 40's R3/4f same location as neg 23124
- 23126 LMS 1052 late 30's L3/4f lineside. On water troughs
- 23127 LMS 1054 late 40's L3/4f Kentish Town Shed fitted with non-standard tender
- 23128 LMS 1054 late 40's L3/4f Kentish Town Shed fitted with non-standard tender
- 23129 LMS 1056 early 30's R3/4f lineside. Entering Station on passenger
- 23130 LMS 1056 late 30's R3/4f lineside piloting Class 5 on express.
- 23131 LMS 1057 late 30's R3/4f Kentish Town Shed
- 23132 LMS 1058 early 30's L3/4f shed view
- 23133 LMS 1061 early 30's LHS shed view, tender numbered 1050
- 23134 LMS 1062 late 30's LHS Derby Shed
- 23135 LMS 1065 early 30's L3/4f shed view
- 23136 LMS 1070 early 30's L3/4f station view
- 23137 LMS 1072 early 30's L3/4f Derby Works Paint Shop, ex-MR 1P 2-4-0 No 216 also in frame
- 23138 LMS 1081 early 30's RHS shed view
- 23139 LMS 1084 early 30's R3/4f Nottingham Midland
- 23140 LMS 1086 late 30's R3/4f Kentish Town Shed
- 23141 LMS 1091 early 30's L3/4f Kentish Town Shed
- 23142 LMS 1093 early 30's R3/4f Nottingham Midland
- 23143 LMS 1094 late 40's L3/4f yard portrait, possibly Nottingham
- 23144 LMS 1094 early 30's R3/4f Nottingham Midland
- 23145 LMS 1096 early 30's R3/4f Nottingham Midland
- 23146 LMS 1096 early 30's R3/4f station view, possibly Nottingham
- 23147 LMS 1097 early 30's R3/4f Kentish Town Shed
- 23148 LMS 1097 early 30's R3/4f Nottingham Midland
- 23149 LMS 1100 early 30's L3/4f shed view
- 23150 LMS 1105 early 30's R3/4r station view

```
23151 LMS 1105 late 40's L3/4f shed view
23152 LMS 1107 3.11.35 L3/4f Derby Works
23153 LMS 1111 early 30's R3/4f shed view
23154 LMS 1111 late 30's R3/4f shed view
23155 LMS 1112 late 30's L3/4f shed view
23156 LMS 1113 early 30's L3/4f shed view, possibly Camden
23157 LMS 1115 early 30's L3/4f shed view
23158 LMS 1116 late 30's L3/4f station view, possibly Kensington
23159 LMS 1119 late 30's L3/4f shed view
23160 LMS 1120 early 30's R3/4f shed view, loco fitted for oil-burning
23161 LMS 1152 late 40's R3/4f yard portrait, loco derailed
23162 LMS 1152 late 30's R3/4f lineside heading express passenger in London area on LNWR main line
23163 LMS 1153 early 30's L3/4f shed view
23164 LMS 1158 early 30's R3/4f station view
23165 LMS 1160 1940's L3/4f station view
23166 LMS 1165 late 30's R3/4f shed view
23167 LMS 1166 early 30's L3/4f shed view
23168 LMS 1196 early 30's R3/4f lineside, on Central Division express
24448 BR 40907 c1954 L3/4f shed view
24492 BR 40923 c1954 RHS Perth Shed (G Hine)
24449 BR 40929 c1951/2 L3/4f St. Pancras Station heading local passenger; also shows 41074
23169 BR 40936 c1960 R3/4f Monument Lane shed, stored
23170 BR 40938 c1952/3 R3/4f shed view
23171 BR 41049 c1954 L3/4f shed view
23172 BR 41053 c1952/3 L3/4f Bedford Shed
65115 BR 41061 3/51 R3/4f derby, lined BR black (EB Trotter)
23173 BR 41067 c1954 R3/4r shed view
23174 BR 41074 c1954 L3/4f lineside
24449 BR 41074 c1951/2 L3/4f St. Pancras Station, heading local passenger; also shows 40929
23175 BR 41077 c1954 R3/4f station view
23176 BR 41077 c1952/3 L34/f station view
24518 BR 41089 6.3.53 R3/4f heading up Special M777 on Midland main line, south of Bedford (Frank
23177 BR 41089 1957 R3/4f shed view
24519 BR 41097 6.3.53 L3/4f heading down local on Midland main line, south of Bedford (Frank
23178 BR 41106 1948/9 L3/4f shed view
23179 BR 41156 c1954 LHS shed view
23180 BR 41158 c1954 L3/4f Llandudno
23181 BR 41164 c1954 R3/4f shed view
24493 BR 41189 c1954 R3/4f shed view (G Hine)
23182 BR 41198 c1954 R3/4f lineside
24520 BR ukn c1953 L3/4f heading passenger train on Midland main line, south of Bedford (Frank
Saunders)
                                IVATT Class 2 2-6-2T
```

```
23183 LMS 1207 c1947 L3/4f Kentish Town Shed
23184 LMS 1208 c1947 L3/4r shed view
23185 BR 41209 c1954 R3/4f Bedford Shed
23186 BR 41220 c1965/6 R3/4f shed view
24450 BR 41220 c1948/9 LHS Watford Junction Station, heading St.Albans motor train
23187 BR 41223 c1954 R3/4f Walsall Shed
23188 BR 41228 c1964 L3/4f Nine Elms Shed
23189 BR 41229 c1952/3 R3/4f Crewe Station
23190 BR 41230 c1965 L3/4f Wareham Station
23191 BR 41240 c1954 R3/4f Bristol Temple Meads
```



41220 at Watford Junction c1948 to 1950 on St Albans motor train (24450)

```
23192 BR 41241 ukn R3/4f lineside hauling two coaches (possibly preserved).
23193 BR 41241 c1958 L3/4f Bath Green Park Shed
23194 BR 41241 c1962 R3/4f Wellington Shed
23195 BR 41241 c1964 R3/4f shed view
23196 BR 41242 c1964 L3/4f shed view
23197 BR 41243 c1954 L3/4f Bath Green Park Station
24521 BR 41248 c1960/1 L3/4f Templecombe Shed (Frank Saunders)
23198 BR 41260 c1962 R3/4f shed view
23199 BR 41261 c1962 R3/4f Stewarts Lane Shed
23200 BR 41264 c1965 L3/4f Carlisle Upperby Shed
23201 BR 41271 c1954 R3/4f Bedford Shed
23202 BR 41275 c1964 RHS shed view
24522 BR 41284 c1960/1 L3/4f Neasden Shed, stored (Frank Saunders)
23203 BR 41286 c1962 L3/4f shed view
23204 BR 41287 c1964 R3/4f Guildford Station
23205 BR 41290 c1954 R3/4r yard portrait
23206 BR 41290 c1954 L3/4f Stewarts Lane Shed
23207 BR 41291 c1954 R3/4f Old Oak Common Shed
23208 BR 41291 c1952/3 R3/4f Tunbridge Wells West Station
23209 BR 41291 c1954 L3/4f Stewarts Lane Shed
23210 BR 41292 27.4.52 L3/4f Stewarts Lane Shed
23211 BR 41292 c1960 R3/4f Stewarts Lane Shed
23212 BR 41293 c1954 L3/4f platform view obstructing wheels
24523 BR 41294 c1958/9 R3/4f Barnstaple Junction Station, heading short freight (Frank Saunders)
23213 BR 41296 c1954 L3/4f shed view
23214 BR 41296 c1959 R3/4f Templecombe Shed
23215 BR 41297 c1954 LHS shed view
24524 BR 41298 c1958/9 R3/4r rear loco of two Ivatt 2-6-2T's at Barnstaple Junction (Frank Saunders)
23216 BR 41298 c1962 L3/4f yard portrait
23217 BR 41298 c1965 R3/4f Weymouth Shed
23218 BR 41298 ukn R3/4f no motion but clean, possibly preserved
23219 BR 41298 ukn R3/4f no motion but clean, possibly preserved
```

23220 BR 41299 c1954 L3/4f shed view

23221 BR 41300 c1960 R3/4f Stewarts Lane Shed 23222 BR 41301 c1954 L3/4f lineside on passenger 23223 BR 41302 c1954 R3/4f yard portrait 23224 BR 41303 c1954 L3/4f station view 23225 BR 41303 c1960 RHS Bricklayers Arms Shed 23226 BR 41304 c1954 R3/4f Eastleigh Shed 23227 BR 41305 c1954 R3/4f station view 23228 BR 41305 c1962 R3/4f Eastleigh Shed inside shed 23229 BR 41305 c1952/3 L3/4f station view, possibly East Croydon 23230 BR 41308 c1954 R3/4f platform view obstructing wheels 23231 BR 41310 c1960 L3/4f shed view 23232 BR 41310 c1960 RHS shed view 23233 BR 41312 c1958 R3/4f Faversham Shed? 23234 BR 41312 c1957/8 R3/4f shed view, ex-works 24525 BR 41313 c1955/6 L3/4r Faversham Shed (Frank Saunders) 23235 BR 41313 c1955/6 L3/4f Faversham Shed? 23236 BR 41314 c1952/3 R3/4f Brighton Shed 23237 BR 41315 c1952/3 LHS Brighton Shed 23238 BR 41316 c1952/3 L3/4r Brighton Shed 23239 BR 41316 c1962 L3/4r inside shed 23240 BR 41317 c1954 R3/4f Tunbridge Wells West Station 23241 BR 41317 c1960 R3/4f shed view 23242 BR 41317 c1954 R3/4f loco in Works yard, possibly Swindon 23243 BR 41318 c1954 R3/4f Tunbridge Wells West Station 24526 BR 41319 c1967 R3/4f Vauxhall, working ecs (Frank Saunders) 23244 BR 41319 c1967 LHS Nine Elms Shed 24527 BR 41320 c1957/8 R3/4f near Seaton (LMR), heading local passenger (Frank Saunders) 24528 BR 41320 c1957/8 L3/4f Seaton (LMR), heading Luffenham auto train (Frank Saunders) 23245 BR 41320 c1965/6 R3/4f Bournemouth Shed 23246 BR 41320 c1965 R3/4f lineside working special 23247 BR 41320 c1965 R3/4f platform view obstructing wheels 23248 BR 41324 c1962 R3/4f Stewarts Lane Shed 23249 BR 41328 c1962 R3/4f shed view 23250 BR 41308 c1960 L3/4r Seaton Branch? piloting BR 2-6-2T 82017 on express 24529 BR ukn c1958/9 R3/4r heading local SR passenger, leading loco in neg 24524 (Frank Saunders)

# STANIER 2P 0-4-4T



41903 circa 1948/9 (23259)

23251 LMS 6402 c1946 L3/4f lineside on passenger 23252 LMS 6403 late 30's L3/4f station view 23253 LMS 6405 23.2.36 R3/4f Crewe North Shed 23254 LMS 6408 late 30's L3/4f Watford Junction 23255 LMS 6409 late 30's L3/4f shed view 23256 LMS 6409 late 30's L3/4f Watford Junction 24455 BR 41900 c1962 R3/4r Wellington Shed, stored 24530 BR 41901 c1955/6 HO working LCGB special M969 (Frank Saunders) 24531 BR 41901 c1955/6 R3/4f working LCGB special M969 (Frank Saunders) 24532 BR 41901 c1955/6 R3/4f Watford Junction, working LCGB special M969 (Frank Saunders) 24533 BR 41901 c1955/6 R3/4f working LCGB special M969 (Frank Saunders) 23257 BR 41901 c1958/9 L3/4f on RCTS special 23258 BR 41901 c1958/9 R3/4f on RCTS special in closed station 23259 BR 41903 c1948/9 R3/4f lineside on passenger possibly Bath Green Park 24534 BR 41908 c1952 LHS Watford Shed (Frank Saunders) 24535 BR 41909 c1955/6 R3/4f Watford Junction heading RCTS special (Frank Saunders)

# **FAIRBURN Class 4 2-6-4T**



42084 and 42097 at Sutton, circa mid 1950s (23331)

```
23260 LMS 2189 2.10.48 R3/4f Low Moor Shed
23261 LMS 2281 c1947 L3/4f shed view
23262 LMS 2289 c1947 L3/4f shed view
24536 BR 42052 c1963/4 L3/4f Leeds City (Wellington) (Frank Saunders)
24537 BR 42052 c1963/4 L3/4f passing Leeds City (Wellington) signal box (Frank Saunders)
23263 BR 42055 c1966 L3/4f yard view
23264 BR 42066 c1954 R3/4f Clapham Junction Station? Station view
23265 BR 42066 c1954 L3/4f East Croydon Station
23266 BR 42069 c1954 L3/4f Ashford Shed
23267 BR 42070 c1962 R3/4f Great Missenden
23268 BR 42070 c1950 L3/4f Brighton Shed, possibly new
23269 BR 42070 c1960 L3/4f station view, wrong line working
24456 BR 42070 c1961 HO station view, GC/Met line
24457 BR 42070 c1961 L3/4f station view, GC/Met line
23270 BR 42071 c1951 R3/4f Ashford Shed
23271 BR 42071 c1962 R3/4f Willesden Shed
23272 BR 42072 c1951/2 L3/4f Ashford Shed
23273 BR 42072 c1962 R3/4f shed view
23274 BR 42072 c1966 L3/4f shed view
```

```
23275 BR 42073 c1966 L3/4f lineside running light engine
23276 BR 42073 c1951/2 R3/4f platform view obstructing wheels
23277 BR 42073 c1967 R3/4f lineside
23278 BR 42076 c1954 L3/4f shed view
24538 BR 42080 c1962 R3/4f High Wycombe? (Frank Saunders)
23279 BR 42081 c1951 R3/4f Brighton Shed, possibly new
24539 BR 42082 c1953/4 R3/4f lineside heading SR passenger train (Frank Saunders)
23280 BR 42083 c1966/7 L3/4f passing Mirfield Shed, lineside on single coach parcels.
23281 BR 42083 c1966/7 L3/4f lineside on single coach parcels, same train as neg 23279 but different
23282 BR 42084 c1951 L3/4f Brighton Shed, possibly new
23331 BR 42084 C1955 L3/4f Sutton (SR) doubleheading 42097 which is working bunker first on
passenger train
24494 BR 42085 c1955/6 R3/4f lineside heading local passenger (G Hine)
23283 BR 42085 c1965 R3/4f Manningham Shed
23284 BR 42085 c1951/2 R3/4f Tunbridge Wells West Station
23285 BR 42088 c1951/2 LHS Brighton Shed
24540 BR 42088 c1954 L3/4f Stewarts Lane Shed (Frank Saunders)
23286 BR 42089 c1951/2 L3/4r shed view
23287 BR 42089 c1957/8 L3/4f station view
23288 BR 42090 c1952/3 L3/4f Stewarts Lane Shed
23289 BR 42090 c1954 R3/4f station view
23290 BR 42093 c1952 L3/4f Brighton Shed
23291 BR 42093 c1966 L3/4f Holbeck Shed
23292 BR ukn c1954 L3/4f Epsom Downs Station platform view obstructing wheels
23293 BR 42096 c1954 R3/4f shed view
23294 BR 42096 c1951/2 L3/4f Brighton Shed
23295 BR 42097 c1950 R3/4f Brighton Shed, possibly new
23296 BR 42097 c1951/2 L3/4f Tunbridge Wells West Station
23297 BR 42099 c1951/2 R3/4f Tunbridge Wells West Station
23298 BR 42099 c1954 R3/4f Tunbridge Wells West Station
23299 BR 42099 c1959 R3/4f shed view
23300 BR 42101 c1950 R3/4f Brighton Shed, possibly new
23301 BR 42102 c1952/3 L3/4f lineside view, piloting another of class on express
23302 BR 42103 c1954 R3/4f Riddlesdown Station
23303 BR 42103 c1950 L3/4f Brighton Shed, possibly new
23304 BR 42104 c1950 L3/4f shed view
23305 BR 42104 c1954 L3/4f Brighton Shed
23306 BR 42105 c1954 L3/4f platform view obstructing wheels
23307 BR 42108 c1965 R3/4f platform view obstructing wheels
23308 BR 42116 c1964 L3/4f shed view
24541 BR 42134 6.3.53 L3/4f heading down local on Midland main line, south of Bedford (Frank
Saunders)
23309 BR 42136 c1954 R3/4f station view
23310 BR 42141 c1967 L3/4f lineside running light engine
23311 BR 42145 c1966 L3/4f lineside running light engine
23312 BR 42149 c1965 L3/4f Bradford (Exchange)
23313 BR 42161 c1965 L3/4f station view
23314 BR 42163 c1952 L3/4f shed view
23315 BR 42187 c1964 L3/4f station view
24542 BR 42189 c1963/4 R3/4f Leeds City (Wellington) (Frank Saunders)
23316 BR 42196 c1965 R3/4f lineside running light engine
65099 BR 42198 10.5.48 R3/4r Ashford, working 1:14PM Ashford to Margate when on loan to SR in
1948; lettered 'British Railways' on tank (EB Trotter)
23317 BR 42198 5.48 L3/4r shed view when on loan to SR in 1948
23318 BR 42198 5.48 L3/4f Clapham Junction
23319 BR 42199 c1948/9 R3/4f shed view
```

23320 BR 42204 c1964 R3/4f Mirfield Station 23321 BR 42204 c1965 LHS shed view 24543 BR 42220 c1961 R3/4f Pitsea Station (Frank Saunders) 23322 BR 42222 c1955 R3/4f shed view 23323 BR 42224 c1960 L3/4f Preston Station 23324 BR 42225 c1954 R3/4f GC section, station view 23325 BR 42235 c1966 L3/4r Bradford (Exchange) Station 24544 BR 42237 c1961 L3/4f Pitsea Station (Frank Saunders) 23326 BR 42249 c1954 L3/4f shed view 23327 BR 42251 c1967 L3/4f station view 23328 BR 42252 c1966 RHS lineside 23329 BR 42283 c1967 R3/4f lineside 23330 BR 42297 c1965 R3/4f Lostock Hall Shed, shed view 23399 BR 42680 c1960 R3/4f Clapham Junction 23400 BR 42684 c1962 L3/4f shed view 23401 BR 42689 c1963 R3/4f lineside, running light engine 23402 BR 42690 c1962 R3/4f shed view

# **FOWLER Class 4 2-6-4T**




#### LMS 2342 at Bourneville in late 1940s (23345)

23332 LMS 2301 late 30's L3/4f station view, fitted with inside steam pipes 23333 LMS 2302 late 30's L3/4f shed view, fitted with inside steam pipes 23334 LMS 2306 late 30's R3/4f outside carriage shed, fitted with inside steam pipes 23335 LMS 2307 early 30's L3/4f Watford Shed, fitted with inside steam pipes 23336 LMS 2310 early 30's L3/4f lineside working local passenger, fitted with inside steam pipes 23337 LMS 2316 c1947 L3/4f Willesden Shed, fitted with outside steam pipes 23338 LMS 2316 early 30's L3/4f shed view, fitted with inside steam pipes 23339 LMS 2318 late 30's L3/4f Derby Shed, fitted with inside steam pipes 23340 LMS 2324 late 30's L3/4f shed view, fitted with inside steam pipes 23341 LMS 2333 early 30's R3/4r lineside working local passenger, fitted with inside steam pipes 23342 LMS 2337 early 30's L3/4f shed view, fitted with inside steam pipes 23343 LMS 2338 late 30's R3/4f shed view, fitted with inside steam pipes 23344 LMS 2339 early 30's R3/4f possibly Nottingham Shed, fitted with inside steam pipes 23345 LMS 2342 late 40's L3/4f Bourneville Shed, fitted with outside steam pipes 23346 LMS 2347 early 30's R3/4f shed view, fitted with inside steam pipes 23347 LMS 2363 late 30's R3/4f lineside working local passenger, fitted with inside steam pipes

23348 LMS 2376 early 30's L3/4f shed view, fitted with inside steam pipes 23349 LMS 2377 late 30's LHS shed view, fitted with inside steam pipes 23350 LMS 2378 late 30's L3/4f Willesden Shed, fitted with inside steam pipes 23351 LMS 2382 late 30's L3/4f Willesden Shed, fitted with inside steam pipes 23352 LMS 2407 early 30's L3/4f shed view, fitted with inside steam pipes 23353 LMS 2413 12.5.35 L3/4f Colne Shed, fitted with inside steam pipes 24545 BR 42300 6.3.53 L3/4f heading down local on Midland main line, south of Bedford (Frank Saunders) 24546 BR 42301 c1961 L3/4r Carlisle Citadel station, station pilot (Frank Saunders) 23354 BR 42303 c1948/9 R3/4f station view, fitted with outside steam pipes 23355 BR 42307 c1956 L3/4f Swansea Victoria Shed, fitted with outside steam pipes 23356 BR 42315 c1954 L3/4f Willesden Shed, fitted with outside steam pipes 23357 BR 42316 c1954 R3/4f Willesden Shed, fitted with outside steam pipes 24547 BR 42317 c1963 L3/4f Leeds City (Wellington) (Frank Saunders) 24548 BR 42317 c1963 L3/4r Leeds City (Wellington) (Frank Saunders) 23358 BR 42321 c1957 L3/4f Willesden Shed, fitted with outside steam pipes 23359 BR 42329 c1954 R3/4f Kentish Town Shed, fitted with outside steam pipes 23360 BR 42358 c1958 R3/4f Derby Shed, fitted with outside steam pipes 23361 BR 42359 c1957 L3/4f Willesden Shed, fitted with outside steam pipes 65111 BR 42373 3/51 L3/4f Derby, ex works in lined black, fitted with outside steam pipes (EB Trotter) 23362 BR 42374 c1954 R3/4f Neasden Shed, fitted with outside steam pipes 23363 BR 42383 c1948/9 L3/4f station view, fitted with outside steam pipes 23364 BR 42389 c1954 L3/4f Watford Shed, fitted with outside steam pipes 24458 BR 42407 c1962 L3/4r Bangor Shed, fitted with outside steam pipes 23365 BR 42411 c1956 L3/4f Mirfield Shed 49200 also in frame 23366 BR 42419 c1948/9 R3/4f lineside working local passenger, fitted with outside steam pipes 24459 BR ukn c1962 R3/4r lineside running light engine, fitted with outside steam pipes

# STANIER Class 4 2-6-4T



42643 at Preston circa 1949 (65100)

```
23367 LMS 2430 late 40's R3/4f lineside working local passenger
23368 LMS 2443 late 30's L3/4f Watford Shed
```

23369 LMS 2451 late 30's L3/4f shed view

23370 LMS 2477 late 30's R3/4f lineside between Craven Arms-Shrewsbury, working local passenger

```
23371 LMS 2488 late 40's R3/4f piloting another of class on passenger
23372 LMS 2491 late 30's L3/4f Derby Shed, ex-Works
23373 LMS 2494 late 40's LHS shed view
23374 LMS 2502 late 30's R3/4f Derby Shed, ex-Works
23375 LMS 2505 late 30's L3/4f shed view
23376 LMS 2536 late 30's R3/4f Radlett Station (chimney cropped in neg)
23377 LMS 2538 late 30's R3/4f lineside working, local passenger
23378 LMS 2542 late 30's L3/4f shed view
23379 LMS 2547 late 30's R3/4f lineside
23380 LMS 2558 late 40's L3/4f shed view
24496 LMS 2566 late 40's L3/4f Oxford LMS, arriving on local ex-Bletchley (G Hine)
23381 LMS 2587 late 40's L3/4f shed view
23382 LMS 2601 late 40's L3/4f shed view
23383 LMS 2627 c1947 R3/4f Penn Station
23384 BR 42436 c1966 L3/4f Lostock Hall Shed
24495 BR 42437 c1954 R3/4f shed view (G Hine)
23385 BR 42488 c1954 R3/4f Blake Street Station
24549 BR 42500 c1961 R3/4f Pitsea Station (Frank Saunders)
23386 BR 42507 c1960 R3/4f station view, LTSR Section
23387 BR 42511 c1960 L3/4f shed view
24550 BR 42541 c1960 R3/4f station view (Frank Saunders)
65109 BR 42542 c1951/2 R3/4f approaching Stockport on up train (EB Trotter)
23388 BR 42562 c1954 L3/4f shed view
23389 BR 42574 c1966 R3/4f lineside
23390 BR 42577 c1962 L3/4f Willesden Shed
23391 BR 42587 1967 LHS Low Moor Shed
23392 BR 42587 1966 R3/4f Birkenhead Shed
23393 BR 42616 c1967 L3/4f Bradford at signals
23394 BR 42616 1966 L3/4f piloting another of class on special 1Z51
24460 BR 42625 c1965 L3/4f working passenger train
65100 BR 42643 c1949 L3/4f Preston Station with BR number on bunker and smokebox and lettered
'LMS' on tank (EB Trotter)
23395 BR 42650 c1964 R3/4f Wakefield Shed
23396 BR 42650 c1963 LHS yard pilot
23397 BR 42665 c1967 R3/4f Low Moor Shed
23398 BR ukn c1967 R3/4f lineside on single coach parcels
24551 BR ukn c1961 L3/4f Pitsea Station (Frank Saunders)
24552 BR ukn c1961 L3/4f station view LTSR (Frank Saunders)
24553 BR ukn c1960 head on view, taken out of coach window (Frank Saunders)
```

# **HUGHES/FOWLER Class 5 2-6-0 Crab**

```
23403 LMS 13000 early 30's LHS shed view
23404 LMS 13002 early 30's R3/4f lineside working express passenger, photographed from above
23405 LMS 13004 early 30's R3/4f portrait view, but only part of tender visible
23406 LMS 13009 early 30's L3/4f shed view
23407 LMS 13058 early 30's LHS yard portrait
23408 LMS 13065 early 30's L3/4f shed view
23409 LMS 13069 early 30's L3/4f shed view
23410 LMS 13070 early 30's L3/4f shed view
23411 LMS 13080 early 30's R3/4f station view
23412 LMS 13085 early 30's LHS shed view
23413 LMS 13096 early 30's L3/4f Kentish Town Shed
23414 LMS 13118 early 30's R3/4f shed view
23415 LMS 13157 early 30's L3/4f shed view
23416 LMS 13163 early 30's L3/4f shed view
```



# LMS 2754 in late 1930s (23425)

- 23417 LMS 13188 early 30's L3/4f shed view 23418 LMS 13207 late 30's L3/4f shed view
- 23419 LMS 2700 R3/4f on KWVR yard portrait, preserved
- 23420 LMS 2701 late 40's R3/4f shed view
- 23421 LMS 2704 late 40's R3/4f lineside
- 23422 LMS 2726 12.5.35 L3/4f Burnley Shed
- 23423 LMS 2747 c1947 L3/4f Willesden Shed
- 23424 LMS 2750 c1947 L3/4f lineside, passing on class H freight
- 23425 LMS 2754 late 30's L3/4f station view
- 23426 LMS 2758 late 30's R3/4f Kentish Town Shed
- 23427 LMS 2764 c1947 L3/4f Saltley Shed
- 23428 LMS 2783 18.8.35 R3/4f Aston Shed
- 23429 LMS 2783 18.8.35 R3/4f Aston Shed, identical to neg 23428
- 23430 LMS 2787 c1948/9 LHS Willesden Shed
- 23431 LMS 2790 late 30's R3/4f lineside, passing on class D freight
- 23432 LMS 2790 late 30's RHS station view
- 23433 LMS 2793 late 30's R3/4f shed view
- 23434 LMS 2799 late 30's R3/4f Shed
- 23435 LMS 2838 early 30's L3/4f Crewe North Shed
- 23436 LMS 2841 14.7.35 L3/4f Mirfield Shed
- 23437 LMS 2887 late 40's R3/4f shed view
- 23438 LMS 2890 3.3.35 L3/4f Crewe North Shed
- 23439 LMS 2897 early 40's L3/4f shed view
- 23440 LMS 2900 late 40's L3/4f Saltley Shed
- 23441 LMS 2926 early 30's R3/4f shed view
- 65103 BR 42704 6.10.51 R3/4f Blackburn, working Blackpool train in lined BR black
- 23442 BR 42717 c1954 R3/4r Nottingham
- 24461 BR 42726 c1954 R3/4r Horwich Works Yard, engine only
- 23443 BR 42759 ukn L3/4r shed view, only part of tender in view
- 23444 BR 42761 c1954 R3/4f shed view
- 24462 BR 42766 c1954 L3/4f Huddersfield Shed
- 23445 BR 42768 c1954 R3/4f lineside, passing heading class H freight
- 23446 BR 42774 c1948/9 R3/4f shed view
- 23447 BR 42782 c1954 R3/4f shed view
- 23448 BR 42794 c1948/9 L3/4f lineside, running light engine

23449 BR 42801 c1954 L3/4f lineside, heading class K Freight 23450 BR 42807 c1954 R3/4f Dalry Road Shed 23451 BR 42812 c1954 L3/4f Willesden Shed 23452 BR 42817 c1954 L3/4f Willesden Shed 23453 BR 42824 c1948/9 L3/4f Barrow Road Shed 24554 BR 42839 c1954 L3/4r lineside view, heading Class H freight tender first (Frank Saunders) 24555 BR 42855 c1961 L3/4f shed view (Frank Saunders) 23454 BR 42858 c1954 R3/4f shed view 23455 BR 42859 c1960 L3/4f Willesden Shed 23456 BR 42872 c1954 L3/4f Derby Shed 24497 BR 42879 c1952 R3/4f Eastfield Shed (G Hine) 23457 BR 42879 c1948/9 R3/4f shed view 24463 BR 42881 c1960 R3/4f Crewe Works Yard awaiting repair after accident damage 24464 BR 42893 c1960 R3/4f Horwich Works Yard, engine only 23458 BR 42917 c1966 L3/4f shed view 23459 BR M2923 c1948/9 L3/4f shed view


# STANIER Class 5 2-6-0



42961 circa 1948/9 in Tring Cutting (23470)

23460 LMS 13247 3.8.35 R3/4f Preston Shed
23461 LMS 13263 3.3.35 R3/4f Crewe South Shed
23462 LMS 13265 c1935 L3/4f Kentish Town Shed
23463 LMS 13270 c1935 R3/4f shed view
23464 LMS 2946 late 30's L3/4f shed view
23465 LMS 2949 late 30's LHS shed view
23466 LMS 2951 late 30's R3/4f lineside, passing on class H freight
23467 LMS 2965 late 30's L3/4f shed view
23468 LMS 2979 late 30's L3/4f shed view
24556 BR 42956 c1954 R3/4f shed view (Frank Saunders)
23469 BR 42960 c1954 L3/4f lineside, heading local passenger
23470 BR 42961 c1948/9 L3/4f Tring Cutting, heading Class H engineers' train
24557 BR 42968 c1961 R3/4f Willesden Shed (Frank Saunders)
23471 BR 42968 c1964 R3/4f shed view
23472 BR 42983 c1963 RHS Swindon Works Yard

# **IVATT Class 4 2-6-0**



LMS 3001 circa 1947 at Crewe Works (23475)

```
23473 LMS 3000 Double Chimney c1947 R3/4f Derby Station?
23474 LMS 3000 Double Chimney c1947 LHS shed view
23475 LMS 3001 Double Chimney c1947 R3/4f Crewe Works, outside Paint Shop for official inspection
23476 BR 43000 Double Chimney c1950 L3/4f Devon's Road Shed
23477 BR 43003 Double Chimney c1952 L3/4f station view, running tender first on passenger train
23478 BR 43003 Double Chimney c1952 R3/4f Leamington Spa Avenue?
23479 BR 43010 Double Chimney c1952 R3/4f station view, heading local passenger
23480 BR 43012 Double Chimney 1949 L3/4f Bournemouth West
23481 BR 43019 c1967 L3/4f Lostock Hall Shed
23482 BR 43021 Double Chimney c1950 R3/4f Devon's Road Shed
23483 BR 43027 c1954 L3/4f Derby Shed
65116 BR 43031 3/51 L3/4f Derby Fitted double chimney and painted lined black; only part of tender in
view (EB Trotter)
23484 BR 43044 c1965 R3/4f Stourton Shed
24558 BR 43051 c1954 L3/4f station view NER (Frank Saunders)
23485 BR 43068 c1954 L3/4f shed view (negative badly cropped)
24559 BR 43074 c1954 R3/4f Middlesborough Shed with ex-NER Q6 0-8-0 63401 also in view (Frank
Saunders)
23486 BR 43084 c1966 R3/4f Stourton Shed
24465 BR 43088 1967 L3/4f Rose Grove Shed
23487 BR 43097 c1964 L3/4f shed view
23488 BR 43107 1953 L3/4f Neasden Shed
23489 BR 43118 c1966 L3/4f Lostock Hall Shed
23490 BR 43120 c1954 L3/4f Cricklewood Shed
23491 BR 43125 c1966 R3/4f lineside view, running light engine
23492 BR 43130 c1964 L3/4f yard view
23493 BR 43139 c1963 R3/4f shed view
23494 BR 43145 c1954 L3/4f shed view
23495 BR 43147 c1964 R3/4f shed view
23496 BR 43155 c1964 R3/4f Eastleigh Shed
23497 BR ukn c1965 RHS shed view
```

24466 BR ukn c1960 L3/4f lineside view, passing on Class H freight

# **FOWLER 4F 0-6-0 (MR & LMS)**



# 44424 at Derby in March 1951 (65110)

- 24604 LMS 3836 early 30's R3/4f lineside, heading Class J mineral
- 24605 LMS 3875 late 30's R3/4f lineside, on S & D heading local passenger
- 24606 LMS 3875 mid 30's L3/4f shed view
- 23498 LMS 3912 c1946/7 R3/4f Saltley Shed
- 23499 LMS 3916 late 40's R3/4f lineside, heading Class F Freight
- 24607 LMS 3922 early 30's L3/4f shed view
- 24608 LMS 3924 R3/4f yard view, preserved
- 24609 LMS 3927 early 30's R3/4f lineside, heading Class J mineral
- 24610 LMS 3931 early 30's R3/4f shed view
- 23500 LMS 3934 c1947 L3/4f Cricklewood Shed
- 23501 LMS 3935 c1947 L3/4f Kentish Town Shed
- 24611 LMS 3938 early 30's LHS Derby Shed
- 24612 LMS 3939 late 40's L3/4f Saltley Shed
- 24613 LMS 3953 late 40's L3/4f Mansfield Shed
- 23502 LMS 3958 late 30's R3/4f lineside, on express passenger
- 24614 LMS 4000 early 30's LHS shed view
- 24615 LMS 4013 late 40's R3/4f Saltley Shed
- 24616 LMS 4015 late 40's R3/4f Skipton Station, passing at head of Class J freight
- 23503 LMS 4027 late 30's L3/4f Bushbury Shed
- 23504 LMS 4039 late 30's L3/4f shed view
- 23505 LMS 4051 c1946/7 L3/4f shed view
- 23506 LMS 4057 early 30's R3/4f shed view
- 23507 LMS 4058 1934 LHS Rugby Shed under repair, engine only
- 23508 LMS 4058 early 30's R3/4f lineside, passing at head of Class C freight
- 23509 LMS 4064 early 30's LHS shed view
- 23510 LMS 4067 late 30's R3/4f piloting Black 5 on passenger station view
- 23511 LMS 4081 late 30's L3/4f shed view
- 23512 LMS 4090 late 40's L3/4f shed view
- 23513 LMS 4091 late 30's R3/4f shed view, ex-works
- 23514 LMS 4102 c1946/7 L3/4f Derby Shed, ex-works

```
23515 LMS 4111 24.3.35 R3/4f Toton Shed
23516 LMS 4127 early 30's L3/4f shed view
23517 LMS 4129 early 30's L3/4f shed view
23518 LMS 4130 early 30's LHS shed view
23519 LMS 4133 late 20's R3/4r yard view
23520 LMS 4136 ukn R3/4f lineside on express passenger
23521 LMS 4141 12.6.35 R3/4r Llandudno Junction Shed, tender partly cut off
23522 LMS 4143 c1947 head on from lineside, heading transfer freight on SR
23523 LMS 4160 c1946/7 R3/4f station view, heading Class K Freight
23524 LMS 4166 early 30's L3/4f shed view
23525 LMS 4184 c1949 L3/4f shed view
23526 LMS 4195 late 30's R3/4f shed view
23527 LMS 4208 late 40's L3/4f Willesden Shed
23528 LMS 4210 late 40's R3/4r station view
23529 LMS 4244 late 30's R3/4f lineside, on express passenger
23530 LMS 4248 early 30's L3/4f shed view
23531 LMS 4263 1947 R3/4f Saltley Shed
23532 LMS 4264 early 30's L3/4f shed view
23533 LMS 4273 early 30's R3/4f shed view
23534 LMS 4285 late 30's R3/4f lineside, heading relief express
23535 LMS 4326 late 30's L3/4f shed view
23536 LMS 4372 c1947 LHS Willesden Shed
23537 LMS 4386 early 30's L3/4f shed view
23538 LMS 4391 early 30's L3/4f shed view
23539 LMS 4397 c1946/7 L3/4f Willesden Shed
23540 LMS 4402 late 30's R3/4f shed view
23541 LMS 4416 early 30's L3/4f station view, running light engine
23542 LMS 4419 early 30's L3/4f Derby Shed
23543 LMS 4422 c1947 L3/4f Bournemouth West
23544 LMS 4426 early 30's L3/4f Kentish Town Station, heading local passenger train
23545 LMS 4442 late 30's RHS shed view
23546 LMS 4511 early 30's R3/4f shed view
23547 LMS 4522 late 30's L3/4f shed view
23548 LMS 4532 late 40's LHS Kentish Town Shed
23549 LMS 4557 late 40's L3/4f lineside on S & D, running light engine, fitted with MR tender
23550 LMS 4560 1930's L3/4f shed view, fitted with MR tender
23551 LMS 4560 late 30's R3/4f lineside on S & D, heading passenger train, fitted with MR tender
24602 LMS 4560 c1947 L3/4f Bournemouth West awaiting departure on S & D train, fitted with MR
tender
24603 LMS 4561 c1947 R3/4f Bournemouth West
24501 LMS 4568 late 40's L3/4f Oxford (LMS) Shed (G Hine)
23552 LMS 4569 late 30's L3/4f lineside, on express M973
23553 LMS 4574 late 40's L3/4f lineside, heading class K Freight
23554 LMS 4575 late 40's L3/4f shed view
23555 LMS 4584 c1947 R3/4f Saltley Shed
23556 LMS 4587 late 30's L3/4f lineside, on class H passing, fitted with high sided tender
23557 LMS ukn late 30's L3/4r Clapham Junction Carriage Sidings
23558 BR 43869 c1948/9 L3/4f Bournemouth West
65133 BR 43881 c1949/50 R3/4f on freight in BR black with 'British railways' on tender (EB Trotter)
65114 BR 43882 3/51 R3/4f Derby, in composite livery with BR number on cab and smokebox but
tender lettered 'LMS' (EB Trotter)
23559 BR 43901 c1954 LHS shed view
24561 BR 43905 c1954 R3/4f shed view (Frank Saunders)
24467 BR 43906 c1954 L3/4r shed view
23560 BR 43909 c1948/9 R3/4f yard view, on shunting duties
23561 BR 43910 c1948/9 L3/4f shed view
```

23562 BR 43935 c1954 L3/4f shed view

```
23563 BR 43937 c1954 R3/4f Leicester Shed
23564 BR 43975 c1954 R3/4f Kentish Town Shed
24498 BR 43976 c1951/2 L3/4f Hereford Shed (G Hine)
23565 BR 43982 c1949/50 L3/4f Cricklewood Shed
24468 BR 44005 c1959 L3/4f shed view stored
23566 BR 44029 c1954 R3/4f Cricklewood Shed
23567 BR 44034 c1960 R3/4f shed view
23568 BR 44067 c1954 R3/4f Watford Junction, heading up express
23569 BR 44102 c1960 L3/4f Bath (S & D) Shed
23570 BR 44112 c1948/9 L3/4f shed view
23571 BR 44116 c1954 L3/4f Willesden Shed
23572 BR 44132 c1954 L3/4f shed view
23573 BR 44135 c1960 R3/4f Templecombe Shed
24499 BR 44136 c1952 L3/4f shed view (G Hine)
23574 BR 44146 c1948/9 R3/4f shed view
23575 BR 44152 c1954 L3/4f shed view
23576 BR 44164 c1950 L3/4f shed view
23577 BR 44210 c1954 R3/4f Kentish Town Shed
24562 BR 44214 c1954 RHS Ashchurch Station, heading passenger train off Redditch line (Frank
Saunders)
23578 BR 44228 c1954 L3/4f shed view
23579 BR 44235 c1960 L3/4f Kentish Town Shed
23580 BR 44259 c1954 L3/4f lineside group of light engines
23581 BR 44267 c1952 R3/4f Bromsgrove Station
23582 BR 44269 c1950 L3/4r Bristol Temple Meads
24563 BR 44276 c1962 L3/4f lineside, standing light engine (Frank Saunders)
24469 BR 44278 c1954 L3/4f Kettering Shed
23583 BR 44322 c1960 L3/4f Hurlford Shed
23584 BR 44348 c1962 L3/4f shed view
23585 BR 44370 c1954 L3/4f shed view
23586 BR 44372 c1959 R3/4f Willesden Shed, loco stored
23587 BR 44372 c1954 L3/4f Devon's Road Shed
23588 BR 44381 c1950 L3/4r shed view
23589 BR 44386 c1965 R3/4f shed view fitted with tender cab,y ellow stripe on cab
23590 BR 44405 c1965/6 L3/4f Crewe Works Yard, yellow stripe on cab
23591 BR 44417 c1954 L3/4f Templecombe Shed
24564 BR 44418 c1954 R3/4f at Luffenham, heading 4.23pm to Melton Mowbray (Frank Saunders)
24565 BR 44422 c1961 L3/4f Wincanton Station (Frank Saunders)
65110 BR 44424 3/51 R3/4f Derby, ex works (EB Trotter)
23592 BR 44424 c1958 L3/4f shed view
23593 BR 44427 c1954 LHS Willesden Shed
23594 BR 44440 c1954 L3/4f Willesden Shed
23595 BR 44440 c1954 R3/4f Watford Shed
23596 BR 44447 c1954 R3/4f Willesden Shed
23597 BR 44450 c1962 L3/4f shed view
23598 BR 44451 c1954 L3/4f Willesden Shed
23599 BR 44454 c1950 R3/4f yard view
23600 BR 44462 c1954 L3/4f Mirfield Shed
23601 BR 44465 c1954 R3/4f Kettering Shed
23602 BR 44476 c1958 L3/4f shed view
23603 BR 44500 c1954 R3/4f shed view, ex-works
24566 BR 44521 c1954 L3/4f Peterborough East (Frank Saunders)
24567 BR 44523 c1961 R3/4f Shepton Mallet, piloting WC 4-6-2 on passenger train (Frank Saunders)
23604 BR 44523 c1959 R3/4f piloting S & D 2-8-0, on passenger
24568 BR 44523 c1954 R3/4f heading passenger train Barking? (Frank Saunders)
23605 BR 44532 c1954 R3/4f on local passenger train
23606 BR 44557 c1954 R3/4f Templecombe Shed
```

- 23607 BR 44559 c1954 L3/4f Bath (Green Park) Shed
- 24500 BR 44559 c1954 L3/4f Bath (Green Park) Shed (G Hine); note 44559 and 44560 in same view
- 24500 BR 44560 c1954 head on, Bath (Green Park) Shed (G Hine); note 44559 and 44560 in same view
- 24569 BR 44560 FS c1962 L3/4f Templecombe, on spur from SDJR to Exeter line
- 24601 BR 44560 c1948/9 L3/4f Bournemouth West
- 23608 BR 44560 c1948/9 L3/4f Bournemouth West, fitted with MR tender
- 23609 BR 44560 c1954 L3/4f Bath (S & D) Shed, fitted with MR tender
- 23610 BR 44570 c1965 L3/4f Stourton Shed, loco stored with yellow stripe on cab
- 24593 BR 44580 FS c1954 R3/4f Lickey Incline banking (nearly !!!); 47425 also in frame
- 24470 BR ukn GW c1954 R3/4f Ayr Shed
- 24617 BR ukn early 50's R3/4f pair of locos heading S & D passenger over viaduct

# STANIER Class 5 4-6-0



#### LMS 4876 at Aston, circa 1946/7 (23621)

- 23611 LMS 4767 1947 L3/4f Crewe Works Yard
- 23612 LMS 4810 1947 R3/4f Saltley Shed
- 23613 LMS 4824 c1946/7 L3/4r shed view
- 23614 LMS 4826 c1947/8 L3/4f Bournemouth West
- 23615 LMS 4830 c1946/7 R3/4f lineside, heading local passenger
- 23616 LMS 4849 c1947/8 L3/4f Kentish Town Shed
- 23617 LMS 4853 c1946/7 R3/4f lineside, heading express passenger
- 23618 LMS 4855 c1947/8 L3/4f Bournemouth West
- 23619 LMS 4858 c1946/7 L3/4f lineside, heading Class F Freight
- 23620 LMS 4870 c1946/7 RHS shed view
- 23621 LMS 4876 c1946/7 L3/4f Aston Shed
- 23622 LMS 4882 c1946/7 L3/4f lineside, heading express passenger
- 23623 LMS 4963 c1946/7 R3/4f Bristol Temple Meads
- 23624 LMS 4964 c1946/7 R3/4f Station view, heading express passenger
- 23625 LMS 4984 c1946/7 R3/4f Elstree Station
- 23626 LMS 4984 c1946/7 R3/4f Elstree Station
- 23627 LMS 4984 c1946/7 L3/4f Kentish Town Shed
- 23628 LMS 4997 1947 L3/4f shed view
- 23629 LMS 5003 3.3.35 R3/4f Crewe Works Yard
- 23630 LMS 5011 c1946/7 L3/4f Tain Station
- 23631 LMS 5018 13.3.35 R3/4f Crewe Works Yard, engine only
- 23632 LMS 5024 late 30's L3/4f shed view
- 23633 LMS 5027 c1946 R3/4f lineside, heading Class F Freight

```
23634 LMS 5027 7.8.35 L3/4f Aberdeen (Ferryhill) Shed
23635 LMS 5028 late 30's R3/4f Station view, heading express passenger
23636 LMS 5029 late 30's L3/4f Bournemouth West
23637 LMS 5034 late 30's L3/4f shed view
23638 LMS 5041 late 30's L3/4f Kentish Town Shed
23639 LMS 5042 late 30's L3/4f shed view
23640 LMS 5043 late 30's R3/4f Derby Shed
23641 LMS 5048 late 30's R3/4f Grimesthorpe Shed
23642 LMS 5051 3.3.35 R3/4f Crewe North Shed, fitted with indicator shelters
23643 LMS 5056 c1946/7 L3/4f Bournemouth West
23644 LMS 5057 late 30's R3/4f station view, running light engine
23645 LMS 5066 late 30's L3/4f shed view
23646 LMS 5071 c1946/7 L3/4f station view, heading local passenger
23647 LMS 5089 c1946/7 L3/4f shed view
23648 LMS 5095 26.5.35 R3/4f Bushbury Shed
23649 LMS 5096 late 30's R3/4f Barrow Road Shed
23650 LMS 5140 11.6.35 R3/4f Holyhead Shed
23651 LMS 5142 12.6.35 L3/4f Llandudno Junction Shed
23652 LMS 5165 c1946/7 L3/4f lineside view, heading local passenger
23653 LMS 5166 c1946/7 L3/4f lineside view, heading express passenger
23654 LMS 5167 late 30's L3/4f shed view
23655 LMS 5168 late 30's R3/4f lineside view, heading express passenger
23656 LMS 5179 late 30's RHS shed view
23657 LMS 5181 c1946/7 R3/4f shed view
23658 LMS 5187 late 30's R3/4f Nottingham Midland
23659 LMS 5189 c1946/7 L3/4f shed view
65101 LMS 5200 C1948 R3/4f Wigan Wallgate, departing on passenger
23660 LMS 5222 c1946/7 L3/4f shed view
23661 LMS 5230 late 30's L3/4f shed view
23662 LMS 5234 late 30's R3/4f Crewe Works Yard, possibly new
23663 LMS 5235 late 30's R3/4f Crewe Works Yard, possibly new
23664 LMS 5270 late 30's L3/4f shed view
23665 LMS 5274 c1947 L3/4f Derby Shed
23666 LMS 5278 late 30's L3/4f shed view
23667 LMS 5302 late 30's L3/4f approaching Derby Station from north
23668 LMS 5324 late 30's L3/4f shed view
24504 LMS 5331 late 40's L3/4f Oxford (LMS) Shed (G Hine)
23669 LMS 5345 c1946/7 R3/4f Station view, heading express passenger
23670 LMS 5360 c1946/7 L3/4f lineside, heading class H passing COPY NEG
23671 LMS 5366 c1946/7 L3/4f shed view
23672 LMS 5368 c1946/7 L3/4f shed view
23673 LMS 5372 c1946/7 L3/4f lineside in open country, heading express passenger
23674 LMS 5373 c1946/7 R3/4f lineside, on parcels train
23675 LMS 5376 c1946/7 R3/4f shed view
23676 LMS 5407 c1946/7 R3/4f lineside in open country, heading local passenger
23677 LMS 5411 c1946/7 R3/4f shed view
23678 LMS 5417 c1946/7 R3/4f shed view
23679 LMS 5417 late 30's L3/4f shed view
23680 LMS 5430 late 30's R3/4f Kensington Olympia, passing through station on freight
23681 BR 44667 1966/7 R3/4f Carnforth Shed
23682 BR 44669 c1964 R3/4f lineside heading local passenger
23683 BR 44671 c1964 L3/4f shed view
23684 BR 44672 c1964 L3/4f shed view
24471 BR 44672 1968 R3/4f Rose Grove Shed
23685 BR 44679 c1966 R3/4f passing Mirfield Shed heading Class F freight
23686 BR 44680 c1967 R3/4f lineside, heading parcels train
23687 BR 44680 c1967 R3/4f lineside, heading parcels train
```

```
23688 BR 44681 c1954 L3/4f Watford Junction lineside, heading express passenger
23689 BR 44682 c1964 R3/4f piloting 9F on oil train
23690 BR 44685 c1954 R3/4r shed view
23691 BR 44685 c1966 L3/4f Mirfield Shed
23692 BR 44687 early 50's RHS shed view
23693 BR 44689 c1964 R3/4f shed view
23694 BR 44690 1966/7 R3/4f Rose Grove Shed
23695 BR 44693 c1965 R3/4f Low Moor Shed
23696 BR 44694 c1967 L3/4f Bradford lineside, heading express passenger
23697 BR 44694 c1967 R3/4f St Dunstans Junction, Bradford lineside, heading express passenger
23698 BR 44694 c1967 L3/4f Bradford lineside on express passenger 1H 92
23699 BR 44695 c1964 L3/4f Mirfield Shed
24570 BR 44712 c1954 L3/4f station view (SR) heading excursion W718 (Frank Saunders)
23700 BR 44720 c1954 R3/4f station view piloting Ex-LNER D11 4-4-0 62691
23701 BR 44725 c1965 R3/4f shed view
24502 BR 44727 c1952/3 R3/4f Polmadie Shed (G Hine)
23702 BR 44729 c1964 R3/4f Newton Heath Shed
23703 BR 44732 c1966/7 R3/4f lineside, passing at head of class H freight
23704 BR 44732 c1966/7 R3/4f shed view
23705 BR 44733 1967 R3/4f Carnforth Shed
23706 BR 44734 c1965 R3/4f lineside, heading class F freight
23707 BR 44735 c1967 R3/4f Crewe Station, platform view obstructing wheels
65117 BR 44732 c1951 L3/4f Derby fitted Caprotti gear and low running plate; in filthy condition with
part of tender out of view (EB Trotter)
23708 BR 44744 c1956 L3/4f Bristol (Temple Meads) Station
23709 BR M4748 1948 L3/4f Crewe Works, outside Paint Shop
23710 BR 44752 c1954 L3/4f shed view
23711 BR 44753 c1954 R3/4f lineside, heading express passenger
24571 BR 44757 6.3.53 L3/4f heading milk train on Midland main line, south of Bedford (Frank
Saunders)
23712 BR 44757 c1950 R3/4f Station view, heading express passenger
23713 BR 44765 c1965 L3/4f station view
23714 BR 44766 c1954 L3/4f Brighton Shed
23715 BR 44767 c1964 R3/4f Carnforth Shed
23716 BR 44775 c1950 R3/4f Kentish Town Shed
23717 BR 44777 c1964 R3/4f shed view
23718 BR 44778 c1964 R3/4f lineside, light engine
23719 BR 44778 c1964 R3/4f platform view obstructing wheels
23720 BR 44780 c1956 L3/4f lineside, heading express passenger
23721 BR 44780 c1965 R3/4f lineside, heading empty stock 3X33
23722 BR 44782 c1965 L3/4f lineside, light engine
23723 BR 44782 c1966 L3/4f Agecroft Shed
23724 BR 44782 c1962 L3/4f shed view
23725 BR 44783 c1956 L3/4f lineside, heading class K Freight
23726 BR 44790 c1964 L3/4f possibly Preston lineside, working special 1Z11
23727 BR 44792 c1956 R3/4f lineside, heading class E Freight
23728 BR 44806 ukn R3/4f Steamtown Carnforth? preserved
23729 BR 44821 c1966 L3/4f passing Mirfield Shed, heading parcels train
23730 BR 44825 c1966 L3/4f lineside, heading class E Freight
23731 BR 44828 c1966 R3/4f shed view
65120 BR 44830 c1949/50 L3/4f Bournemouth West entering station; composite livery with BR number
on cab and smokebox but tender lettered 'LMS' (EB Trotter)
24572 BR 44833 c1954 R3/4f station view heading RCTS Special W980 (Frank Saunders)
23732 BR 44833 c1954 L3/4r shed view
23733 BR 44837 c1965 R3/4f shed view
23734 BR 44838 c1954 L3/4f Brighton Shed
23735 BR 44838 c1966 R3/4f Mirfield Station
```

```
23736 BR 44845 c1954 L3/4f lineside, heading express passenger
23737 BR 44848 c1968 R3/4f Rose Grove Shed
23738 BR 44851 c1954 R3/4f Kentish Town Shed
23739 BR 44851 c1960 R3/4f Derby Shed
23740 BR 44854 c1964 L3/4f passing Mirfield Shed, heading Class C oil train
23741 BR 44854 c1965 R3/4f shed view
23742 BR 44855 c1966 R3/4f shed view
23743 BR 44856 c1954 L3/4f station view, piloting Standard Class 5 on Express
23744 BR 44860 c1960 L3/4f Watford Junction
24573 BR 44870 c1954 L3/4f lineside view heading excursion W680 on SR (Frank Saunders)
24574 BR 44870 c1954 L3/4f station view heading excursion W680 on SR (Frank Saunders)
23745 BR 44871 c1966 L3/4f Mirfield Shed lineside, light engine
23746 BR 44874 c1964 L3/4f shed view
23747 BR 44890 c1954 R3/4f Watford Junction passing shed
23748 BR 44896 c1967 L3/4f in goods yard with Class H headlamps
23749 BR 44896 c1964 R3/4f lineside heading Class H passing
23750 BR 44899 c1968 L3/4f Rose Grove Shed
23751 BR 44899 c1968 R3/4r Rose Grove Shed
23752 BR 44905 c1965 L3/4f Mirfield Station
24503 BR 44909 c1954 L3/4f shed view (G Hine)
23753 BR 44909 c1954 L3/4f Watford Junction lineside, heading parcels train
23754 BR 44914 c1964 L3/4f shed view
23755 BR 44916 c1966 R3/4f lineside, heading express passenger
65118 BR 44930 c1950/1 L3/4f Manchester Victoria awaiting departure on Blackpool train; slightly
blurred (EB Trotter)
23756 BR 44930 c1964 L3/4f Willesden Shed
23757 BR 44934 c1966/7 L3/4f lineside, heading class F Freight
23758 BR 44936 c1965 R3/4f shed view
23759 BR 44937 c1964 L3/4f lineside, heading Class C passing
23760 BR 44941 c1954 L3/4f Brighton Shed
23761 BR 44942 c1965 L3/4f shed view
23762 BR 44942 c1965/6 L3/4r shed view
23763 BR 44946 c1966 R3/4f shed view
23764 BR 44946 c1966 L3/4f lineside, heading class K Freight
23765 BR 44947 c1966 L3/4f passing Mirfield Shed, heading rake of coaching stock as Class E
23766 BR 44951 c1964 R3/4f lineside, piloting Jubilee on special 1Z42
23767 BR 44951 c1965 R3/4f shed view
23768 BR 44958 c1966 L3/4f shed view
23769 BR 44962 c1966/7 L3/4f shed view
23770 BR 44970 8.50 R3/4f Oban Station, heading express passenger
23771 BR 44971 c1965 L3/4f Bradford lineside, standing light engine
23772 BR 44983 c1962 L3/4f Skipton Station, heading class H passing
23773 BR 44983 c1954 R3/4f Mill Hill Broadway, station view, heading express passenger
23774 BR 44987 c1966 L3/4f lineside, heading parcels train
23775 BR 44988 c1966 L3/4f shed view
23776 BR 44990 c1948/9 L3/4f shed view
23777 BR 44991 c1954 R3/4f station view, heading Class F Freight
23778 BR 45000 c1964 L3/4f shed view
23779 BR 45013 c1965 L3/4f shed view
23780 BR 45014 c1964 R3/4f Mirfield Station, platform view obstructing wheels
23781 BR 45021 c1954 L3/4f Brighton Shed
23782 BR 45025 c1968 R3/4f yard portrait, preserved
23783 BR 45025 ukn L3/4f lineside, possibly preserved
23784 BR 45037 R3/4f c60 Skipton Station
23785 BR 45041 c1964 L3/4f shed view
23786 BR 45054 c1960 R3/4f Hereford Shed, ex-works
23787 BR 45059 c1966 R3/4f Mirfield Station, platform view obstructing wheels
```

```
23788 BR 45061 May-53 L3/4f Nine Elms Shed
23789 BR 45065 c1966/7 R3/4f lineside, running light engine
23790 BR 45066 c1954 L3/4f Kyle of Lochalsh Shed
23791 BR 45068 c1964 L3/4f shed view
23792 BR 45070 c1964 R3/4f lineside, heading Class H passing
23793 BR 45071 c1948/9 R3/4f Willesden Shed
23794 BR 45073 c1968 R3/4f shed view
23795 BR 45073 c1968 L3/4f station view, working special 1L43
23796 BR 45073 c1968 L3/4f as above
23797 BR 45075 c1962 R3/4f lineside, heading parcels train
23798 BR 45075 c1967 L3/4f shed view, loco stored
23799 BR 45080 c1964 L3/4f passing Mirfield Shed, running tender first on freight
23800 BR 45080 c1964 R3/4f lineside, heading parcels train
23801 BR 45096 c1964 L3/4f passing Mirfield Shed, lineside heading parcels train
23802 BR 45096 c1964 L3/4f Agecroft Shed
23803 BR 45104 c1954 L3/4f Willesden Shed
23804 BR 45109 c1965 R3/4f lineside, running light engine
23805 BR 45109 c1954 L3/4f shed view
23806 BR 45110 c1968 R3/4f Skipton Station
23807 BR 45114 c1964 LHS shed view
23808 BR 45117 c1954 head on, Achnasheen Station, taken from passing train, slightly blurred
23809 BR 45128 c1965 L3/4f shed view
23810 BR 45128 c1954 R3/4f Watford Junction, heading Class H passing
23811 BR 45133 c1965 L3/4f shed view
23812 BR 45137 c1965 L3/4f lineside, heading class F Freight
23813 BR 45137 c1965 LHS lineside, running light engine
23814 BR 45139 c1966 R3/4f shed view
23815 BR 45139 c1966 R3/4f passing Mirfield Shed, lineside heading parcels train
23816 BR 45140 c1964 R3/4f Mirfield Station, platform view obstructing wheels
23817 BR 45140 c1954 R3/4f lineside, heading Class H passing
23818 BR 45143 c1965 R3/4f lineside, on express 1N 85
23819 BR 45156 Ayrshire Yeomanry 1968 L3/4f Rose Grove Shed
23820 BR 45156 Ayrshire Yeomanry c1964 R3/4f lineside, heading parcels train
23821 BR 45156 Ayrshire Yeomanry c1964 LHS lineside, running light engine
23822 BR 45156 Ayrshire Yeomanry c1964 L3/4f lineside, heading parcels train
23823 BR 45168 c1964 R3/4f shed view COLOUR
23824 BR 45193 c1956 R3/4f station view heading express passenger
23825 BR 45196 c1956 L3/4f yard view on ecs
23826 BR 45197 c1964 R3/4r shed view
23827 BR 45200 c1964 R3/4f lineside, heading parcels train
23828 BR 45200 c1964 R3/4f Preston lineside, heading express passenger
23829 BR 45202 c1965 L3/4f lineside, heading Class D passing
23830 BR 45208 c1966 R3/4f platform view obstructing wheels
23831 BR 45208 c1966 R3/4f Bradford (Exchange) Station view from above, working ecs
23832 BR 45208 c1965 R3/4f station view, working special 1Z70
23833 BR 45208 c1966 R3/4f Mirfield Station, platform view obstructing wheels
23834 BR 45208 c1964 L3/4f Bradford lineside, heading express passenger
23835 BR 45208 c1964 R3/4f St Dunstans Junction Bradford, lineside, heading express passenger
23836 BR 45208 c1964 L3/4f lineside, with single 4-wheel van
23837 BR 45208 c1964 R3/4f St Dunstans Junction Bradford, same location as
23838 BR 45208 c1967 R3/4f station view, heading 1M90
23839 BR 45208 c1967 R3/4f as neg 23838
23840 BR 45212 c1968 L3/4f Bradford, standing at head of ECS
24575 BR 45217 c1960/1 L3/4f Neasden Shed (Frank Saunders)
23841 BR 45219 c1966 R3/4f shed view
23842 BR 45225 c1964 R3/4f Halifax Station, standing in platform light engine
23843 BR 45227 c1964 L3/4f Carnforth Shed
```

```
23844 BR 45234 c1964 L3/4f shed view
23845 BR 45243 c1964 R3/4f lineside, heading Class D passing
23846 BR 45249 c1964 RHS shed view
23847 BR 45255 c1964 L3/4f Newton Heath Shed
23848 BR 45256 c1962 L3/4f Willesden Shed
23849 BR 45261 c1966 L3/4f Mirfield Station, platform view obstructing wheels
23850 BR 45268 c1965 R3/4f lineside, heading Class E Freight
23851 BR 45269 c1968 R3/4f Lostock Hall Shed, withdrawn
23852 BR 45273 c1964 R3/4f lineside, running light engine
23853 BR 45282 c1964 RHS shed view
23854 BR 45284 c1964 L3/4f lineside, heading 18 coach ecs train
23855 BR M5292 1948 R3/4f loco on display
23856 BR 45295 c1954 R3/4f station view, heading express passenger
23857 BR 45305 1968 R3/4f Lostock Hall Shed
23858 BR 45308 c1965/6 R3/4f shed view
23859 BR 45320 c1954 L3/4f lineside (Scotland), heading express passenger
23860 BR 45321 c1964 R3/4f lineside, heading Class E Freight
23861 BR 45339 c1964 R3/4f Newton Heath Shed
23862 BR 45340 c1964 R3/4f lineside heading ecs
23863 BR 45342 c1963/4 L3/4f shed view
23864 BR 45345 c1968 R3/4f Lostock Hall Shed, withdrawn
23865 BR 45349 c1965 L3/4f shed view
23866 BR 45353 c1950 LHS Brighton Shed
23867 BR 45368 c1964 L3/4f passing Mirfield Shed, heading parcels train
23868 BR 45373 c1952/3 L3/4f shed view
24576 BR 45374 c1954 R3/4f lineside view, piloting rebuilt Royal Scot on WCML passenger (Frank
Saunders)
23869 BR 45374 c1965 R3/4f lineside, heading parcels train
23870 BR 45385 c1965 L3/4f Mirfield Station, heading parcels train
23871 BR 45385 c1965 R3/4f platform view obstructing wheels
23872 BR 45388 c1968 R3/4f Lostock Hall Shed, withdrawn
23873 BR 45393 c1964 L3/4f Willesden Shed
23874 BR 45397 c1965 R3/4f lineside, running light engine
23875 BR 45407 c1968 L3/4f Carnforth Shed
24472 BR 45407 c1954 R3/4f Bedford Station
23876 BR 45409 c1966/7 L3/4f lineside heading Class E Freight
23877 BR 45414 c1954 LHS shed view
23878 BR 45415 c1965 L3/4f passing Mirfield Shed, lineside running light engine
23879 BR 45419 c1960/1 L3/4f Longsight Shed
23880 BR 45422 c1964 R3/4f shed view
23881 BR 45428 c1964 L3/4f shed view
23882 BR 45428 c1965 R3/4f lineside, heading express passenger
23883 BR 45428 c1965 R3/4f passing Mirfield Shed, running light engine
23884 BR 45428 c1966 R3/4f leaving Bradford Exchange, heading express passenger
23885 BR 45428 c1965 L3/4f lineside, heading class F Freight
23886 BR 45428 c1966 R3/4f same view as negative 23884
23887 BR 45428 c1967 R3/4f lineside, heading 1H 92 express
23888 BR 45428 c1965 L3/4f lineside, heading class F Freight
23889 BR 45431 c1965 L3/4f passing Greetland No 2 Signal Box, heading express 1H92
23890 BR 45431 c1965 L3/4f passing Greetland No 2 signal box, same shot as 46520 but closer to loco
23891 BR 45435 c1966/7 R3/4f lineside, heading class K Freight
23892 BR 45436 c1966/7 R3/4f lineside, running light engine
23893 BR 45438 c1965 L3/4f passing Mirfield Shed, heading Class K Freight
23894 BR 45438 c1965 L3/4f passing Mirfield Shed, heading parcels train
23895 BR 45444 c1966/7 L3/4f lineside, running light engine
23896 BR 45444 c1966/7 HO lineside, heading class D passing
23897 BR 45447 c1968 R3/4f Rose Grove Shed
```

- 23898 BR 45447 c1968 L3/4f lineside, running light engine
- 23899 BR 45450 c1965 R3/4f lineside, running light engine
- 23900 BR 45452 c1954 R3/4f Inverness Shed
- 23901 BR 45493 c1964 R3/4f piloting rebuilt WC Pacific 34100 Appledore on special
- 23902 BR ukn c1952/3 L3/4f Sutton, leaving Epsom Downs branch on special
- 23903 BR ukn c1964 R3/4f Halifax Station, heading ecs for special 1Z37
- 23904 BR ukn c1965 L3/4f passing Mirfield Shed heading parcels train

# **FOWLER and STANIER PATRIOT 4-6-0**



#### LMS 5501 at Crewe, circa 1935 (23918)

- 23905 LMS 5902 Sir Frank Ree early 30's R3/4f Nottingham Midland
- 23906 LMS 5916 E. Tootal Broadhurst early 30's R3/4f Nottingham Midland
- 23907 LMS 5933 early 30's L3/4f Kentish Town Shed
- 23908 LMS 5944 early 30's L3/4f Camden Shed
- 23909 LMS 5958 early 30's R3/4f station view, only part of tender in view
- 23910 LMS 5966 early 30's L3/4f shed view
- 23911 LMS 5971 early 30's RHS Nottingham Midland
- 23912 LMS 5983 early 30's R3/4f Derby Shed
- 23913 LMS 5996 early 30's R3/4f Derby Works
- 23914 LMS 5997 early 30's L3/4f shed view
- 23915 LMS 6012 early 30's R3/4f shed view
- 23916 LMS 6026 early 30's R3/4f shed view
- 23917 LMS 5500 Croxteth late 30's L3/4f shed view
- 23918 LMS 5501 c1935 L3/4f Crewe Works Yard
- 23919 LMS 5515 late 30's R3/4f yard portrait
- 23920 LMS 5515 late 30's R3/4f shed view
- 23921 LMS 5517 late 30's L3/4f lineside heading express passenger
- 23922 LMS 5518 25.8.35 LHS Camden Shed
- 23923 LMS 5526 Morecambe & Heysham c1947 R3/4f Camden Shed, rebuilt but lacking deflectors.
- 23924 LMS 5526 Morecambe & Heysham c1947 R3/4f shed, rebuilt but lacking deflectors
- 23925 LMS 5534 E.Tootal Broadhurst late 30's L3/4f Skipton Station, heading express passenger
- 23926 LMS 5534 E. Tootal Broadhurst late 30's L3/4f lineside view, piloting Crab on express passenger
- 23927 LMS 5535 Sir Herbert Walker KCB c1947 L3/4f lineside, heading milk train
- 23928 LMS 5538 Giggleswick c1947 L3/4f Kentish Town Shed
- 23929 LMS 5545 early 30's L3/4f shed view
- 23930 BR 45503 The Royal Leicestershire Regiment c1952 L3/4f shed view
- 23931 BR 45506 The Royal Pioneer Corps c1954 R3/4r shed view

- 23932 BR 45511 Isle of Man c1958 L3/4f Willesden Shed
- 23933 BR 45512 Bunsen c1962 R3/4f shed view, rebuilt and fitted with deflectors
- 23934 BR 45513 c1948 LHS shed view
- 24577 BR 45514 *Holyhead* c1954 L3/4f lineside view heading express, rebuilt and fitted with deflectors (Frank Saunders)
- 23935 BR 45514 Holyhead c1954 R3/4f lineside view heading express, rebuilt and fitted with deflectors
- 23936 BR 45514 Holyhead c1954 L3/4f lineside view heading express, rebuilt and fitted with deflectors
- 23937 BR 45517 c1954 R3/4f Willesden Shed
- 23938 BR 45520 Llandudno c1954 R3/4f Birmingham New St, arriving in platform 6 on ecs
- 23939 BR 45521 Rhyl c1954 L3/4f Watford Junction, heading northbound express, rebuilt and fitted with deflectors
- 24473 BR 45524 Blackpool c1959 L3/4f Crewe Works Yard
- 23940 BR 45526 Morecambe & Heysham c1948 L3/4f station view, heading express, rebuilt but lacking deflectors
- 23941 BR 45527 Southport c1954 head on, Euston Station, rebuilt and fitted with deflectors
- 23942 BR 45530 Sir Frank Ree c1965 R3/4f shed view, rebuilt and fitted with deflectors
- 24578 BR 45533 *Lord Rathmore* c1958 R3/4r Willesden Shed, Class 5 4-6-0 45419 also in view (Frank Saunders)
- 23943 BR 45537 Private E. Sykes VC c1948 L3/4f shed view
- 23944 BR 45538 Giggleswick c1954 L3/4f arriving at Euston
- 24474 BR 45539 E. C. Trench c1960 L3/4f shed view
- 23945 BR 45539 E. C. Trench c1954 R3/4f Nottingham Midland
- 23946 BR 45540 Sir Robert Turnbull c1960 L3/4f Watford Junction, rebuilt and fitted with deflectors
- 23947 BR 45542 1949 R3/4f Willesden Shed
- 24475 BR 45543 Home Guard c1954 L3/4f shed view, engine only
- 24579 BR 45543 Home Guard 1962 RHS Derby Shed, carrying headboard 'The Midland Limited'
- LCGB railtour (Frank Saunders)
- 24580 BR 45543 Home Guard 1962 R3/4f Derby Shed, carrying headboard 'The Midland Limited'
- LCGB railtour (Frank Saunders)
- 24581 BR 45547 c1960 L3/4r lineside view, heading freight (Frank Saunders)
- 24582 BR 45551 c1960 R3/4r station view (Frank Saunders)
- 23948 BR 45549 c1954 LHS shed view, only part of tender in view
- 23949 BR ukn c1954 R3/4f Watford Junction, heading Class E Freight

# STANIER JUBILEE 4-6-0

- 23950 LMS 5552 c1934 L3/4f shed view, fitted with Fowler tender
- 23951 LMS 5554 Ontario late 30's LHS shed view, fitted with Fowler tender
- 23952 LMS 5557 New Brunswick late 30's L3/4f Camden Shed, fitted with Fowler tender
- 23953 LMS 5558 c1935 R3/4f shed view
- 23954 LMS 5562 Alberta late 40's L3/4f lineside, view heading express
- 23955 LMS 5563 Australia late 30's L3/4f shed view, fitted with Fowler tender
- 23956 LMS 5564 c1935 L3/4r shed view
- 23957 LMS 5566 c1935 R3/4f shed view
- 23958 LMS 5573 Newfoundland late 40's R3/4f Holbeck Shed
- 23959 LMS 5577 c1936 RHS shed view
- 23960 LMS 5580 c1936 L3/4f shed view
- 23961 LMS 5588 Kashmir late 40's R3/4f lineside view, heading express
- 23962 LMS 5589 Gwalior late 40's R3/4f Kentish Town Shed, fitted with Fowler tender
- 23963 LMS 5590 Travancore late 40's L3/4f Derby Works Yard
- 23964 LMS 5593 Kholapur late 30's L3/4f shed view
- 23965 LMS 5596 Bahamas late 30's R3/4f shed view, fitted with Fowler tender
- 23966 PRES 5596 Bahamas ukn L3/4f Dinting
- 23967 LMS 5603 Solomon Islands late 30's L3/4f shed view
- 23968 LMS 5610 Gold Coast late 40's R3/4f Kentish Town Shed, fitted with Fowler Tender
- 23969 LMS 5615 Malay States late 40's R3/4f Kentish Town Shed, fitted with straight sided tender
- 23970 LMS 5618 c1935 R3/4f Grimesthorpe Shed



45613 *Kenya*, circa 1963/4 (24020)

```
23971 LMS 5624 14.5.35 L3/4f Derby Shed
23972 LMS 5626 c1935 R3/4f Kentish Town Shed
23973 LMS 5626 c1935 LHS Derby Shed
23974 LMS 5629 Straits Settlements late 40's R3/4f Kentish Town Shed
23975 LMS 5631 Tanganyika late 40's R3/4f lineside view, heading express
23976 LMS 5634 Trinidad late 30's R3/4f shed view
23977 LMS 5634 Trinidad late 30's RHS shed view
23978 LMS 5635 Tobago late 30's R3/4f Kentish Town Shed
23979 LMS 5638 Zanzibar c1935 L3/4f Derby Shed
23980 LMS 5638 Zanzibar late 40's L3/4f shed view
23981 LMS 5643 c1935 R3/4f Kentish Town Shed, loco fitted with indicator shelter
23982 LMS 5648 19.4.35 L3/4f Crewe South Shed
23983 LMS 5649 29.9.35 L3/4f Nottingham Shed
23984 LMS 5654 c1935 R3/4f station view, heading express
23985 LMS 5654 Hood late 40's R3/4f Kentish Town Shed
23986 LMS 5666 c1935 R3/4f shed view
23987 LMS 5667 Jellicoe late 30's L3/4f shed view
23988 LMS 5675 Hardy late 40's R3/4f lineside view, piloting a Royal Scot on passenger train
23989 LMS 5677 Beatty late 40's R3/4f shed view
23990 LMS 5703 Thunderer late 40's L3/4f shed view
23991 LMS 5709 Implacable late 30's R3/4f shed view, fitted with Fowler tender
23992 LMS 5726 Vindictive late 40's R3/4f lineside view heading milk train, fitted with Fowler tender
23993 LMS 5729 Furious late 40's L3/4f station view heading express
23994 LMS 5735 Comet late 40's L3/4f Camden Shed, rebuilt loco without deflectors
23995 LMS 5735 Comet late 40's L3/4f Camden Shed, rebuilt loco without deflectors
23996 LMS 5741 Leinster late 40's R3/4f shed view
65107 BR 45553 Canada c1951/2 R3/4f approaching Stockport on up express, BR green with Fowler
tender (EB Trotter)
23997 BR 45554 Ontario c1954 L3/4f Kentish Town Shed
23998 BR 45562 Alberta c1965 R3/4f Halifax Station, heading excursion 1X06, yellow stripe on cab
23999 BR 45562 Alberta c1965 L3/4f Bradford, heading special 1Z06, yellow stripe on cab
24000 BR 45562 Alberta c1965 L3/4f lineside, working Excursion 1X06, yellow stripe on cab
24001 BR 45562 Alberta c1965 L3/4f shed view, yellow stripe on cab
24002 BR 45562 Alberta c1965 L3/4f passing Mirfield Shed, heading parcels train
24003 BR 45562 Alberta c1965 R3/4f lineside working Excursion 1X06
```

24004 BR 45562 Alberta c1965 R3/4f lineside view heading South Yorkshireman 1Z45

```
24005 BR 45564 New South Wales c1949/50 R3/4f shed view
24006 BR 45565 Victoria c1965 R3/4f station view, heading South Yorkshireman 1X04 special
24007 BR 45565 Victoria c1965 R3/4f Sowerby Bridge Station, working 3-coach special 1Z07
24008 BR 45565 Victoria c1965 L3/4f station view, heading 1N55 express
24009 BR 45578 United Provinces c1949/50 L3/4f Camden Shed
24010 BR 45579 Punjab c1964 L3/4f shed view
24011 BR 45589 Gwalior c1962/3 R3/4f shed view
24012 BR 45590 Travancore c1954 L3/4f station view, heading local passenger train
24013 BR 45593 (Kolhapur) c1965 R3/4f platform view obstructing wheels, yellow stripe on cab
24014 BR 45593 (Kolhapur) c1965 L3/4r station view, yellow stripe on cab
24015 BR 45593 (Kolhapur) c1965 L3/4f station view, working special 1X13, yellow stripe on cab
24016 BR 45593 (Kolhapur) c1965 L3/4f station view, working 1X20 specia,1 yellow stripe on cab
24017 BR 45593 (Kolhapur) c1965 R3/4f station view, light engine, yellow stripe on cab
24018 BR 45593 (Kolhapur) c1965 R3/4f Manchester Victoria, heading South Yorkshireman 1X37
24019 BR 45595 Southern Rhodesia c1956 R3/4f arriving at Euston, fitted with Fowler tender
24020 BR 45613 Kenya c1963/4 L3/4f shed view
24021 BR 45618 New Hebrides c1964 L3/4f Burton Shed, withdrawn
24022 BR 45626 Seychelles c1956 R3/4f lineside, working passenger M767
24023 BR 45627 (Sierra Leone) c1965 L3/4f lineside, heading parcels, yellow stripe on cab
24024 BR 45638 Zanzibar c1956 R3/4f Boxmoor Station, working passenger 196 I
24025 BR 45640 Frobisher c1956 RHS shed view
24026 BR 45647 Sturdee c1965 L3/4f passing Mirfield Shed, heading parcels train
24583 BR 45651 Shovell c1954 L3/4f lineside view, heading express passenger (Frank Saunders)
24027 BR 45658 Drake c1964 R3/4f shed view
24028 BR 45660 Rooke c1965 L3/4f shed view
24029 BR 45666 Cornwallis c1964 L3/4f shed view
24030 BR 45675 (Hardy) c1966 R3/4f shed view
24031 BR 45682 Trafalgar c1954 L3/4f Gloucester Central, running light engine
24032 BR 45682 (Trafalgar) c1964 L3/4r appears withdrawn, possibly awaiting scrap at Birds Swansea
24033 BR 45684 Jutland c1956 R3/4f station view heading parcels train
24476 BR 45685 Barfleur c1954 L3/4f shed view
24584 BR 45694 Bellerophon 6.3.53 L3/4f St. Pancras-Bradford express lineside, south of Bedford
(Frank Saunders)
24034 BR 45694 (Bellerophon) c1966/7 R3/4f shed view, yellow stripe on cab
24035 BR 45694 (Bellerophon) c1966/7 L3/4f Mirfield Station, yellow stripe on cab
24036 BR 45697 (Achilles) c1966/7 RHS shed view, yellow stripe on cab
24037 BR 45698 Mars c1948/9 R3/4f lineside, heading express passenger C374, fitted with Fowler
24038 BR 45705 Seahorse c1965 R3/4f shed view, vellow stripe on cab
24039 BR 45709 Implacable c1962 R3/4f Saltley Shed
24505 BR 45710 Irresistible c1954 R3/4f station view, heading express fitted with Fowler tender (G
Hine)
24477 BR 45712 Victory c1958 R3/4f Kentish Town Shed
24040 BR 45726 Vindictive c1965 R3/4f shed view, yellow stripe on cab
24506 BR 45735 Comet c1954 R3/4f lineside view, heading express, possibly at Bletchley (G Hine)
24041 BR 45737 Atlas c1954 R3/4f Watford Junction, heading up express; rebuilt with deflectors
```

24042 BR 45739 (*Ulster*) c1965 R3/4r lineside view, yellow stripe on cab 24043 BR 45739 *Ulster* c1965 R3/4f lineside, light engine, yellow stripe on cab

# **FOWLER and STANIER ROYAL SCOT 4-6-0**



LMS 6112 Sherwood Forester, circa late 1940s (24049)

24044 LMS 6100 Royal Scot late 30's R3/4f shed view, fitted parallel boiler, deflectors and Fowler tender

24045 LMS 6101 Royal Scots Grey early 30's R3/4f shed view, fitted parallel boiler, deflectors and Fowler tender

24046 LMS 6106 *Gordon Highlander* late 20's L3/4f shed view, fitted parallel boiler and Fowler tender but lacking deflectors

24047 LMS 6109 Royal Engineer late 40's L3/4f Skipton Station, rebuilt but no deflectors fitted

24048 LMS 6110 *Grenadier Guardsman* late 30's R3/4f lineside, heading express passenger, fitted parallel boiler, deflectors and Stanier tender

24049 LMS 6112 Sherwood Forester late 40's R3/4f shed view, rebuilt without deflectors

24050 LMS 6113 *Cameronian* late 20's L3/4f shed view, fitted parallel boiler and Fowler tender but without deflectors

24051 LMS 6114 *Coldstream Guardsman* late 20's L3/4f Camden Shed, fitted parallel boiler and Fowler tender but without deflectors

24052 PRES 6115 Scots Guardsman ukn R3/4f yard portrait, rebuilt with deflectors

24053 LMS 6117 Welsh Guardsman late 30's RHS shed view, fitted parallel boiler, deflectors and Stanier tender

24054 LMS 6118 Royal Welch Fusilier early 30's LHS shed view, fitted parallel boiler, deflectors and Fowler tender

24055 LMS 6120 Royal Inniskilling Fusilier late 30's RHS Crewe Station, fitted parallel boiler, deflectors and Stanier tender

24056 LMS 6122 *Royal Ulster Rifleman* late 30's LHS shed view, fitted parallel boiler, deflectors and Stanier tender

24057 LMS 6123 Royal Irish Fusilier late 30's L3/4f shed view, fitted parallel boiler, deflectors and Stanier tender

24058 LMS 6123 Royal Irish Fusilier late 20's L3/4f shed view, fitted parallel boiler and Fowler tender, but no deflectors

24059 LMS 6124 London Scottish 13.4.35 L3/4f Crewe North Shed, fitted parallel boiler, deflectors and Fowler tender

24060 LMS 6125 c1927/8 LHS shed view, fitted parallel boiler and Fowler tender, but no deflectors

24061 LMS 6127 *Novelty* late 20's L3/4f shed view, fitted parallel boiler and Fowler tender, but no deflectors

24062 LMS 6128 Meteor early 30's L3/4f shed view, fitted parallel boiler, deflectors and Fowler tender

24063 LMS 6129 The Scottish Horse late 40's R3/4f shed view, rebuilt but deflectors not fitted

- 24064 LMS 6130 *Liverpool* late 20's R3/4f station view, standing light engine, fitted parallel boiler and Fowler tender, but no deflectors
- 24065 LMS 6130 *The West Yorkshire Regiment* 23.2.36 R3/4f Crewe Works Yard, fitted parallel boiler, deflectors and Fowler tender
- 65105 LMS 6131 *The Royal Warwickshire Regiment* c1947/8 R3/4f Euston awaiting departure, rebuilt lacking deflectors in post-war black (EB Trotter)
- 24066 LMS 6132 *Phoenix* early 30's R3/4f shed view, fitted parallel boiler, deflectors and Fowler tender 24067 LMS 6133 *Vulcan* c1928/9 L3/4f shed view, fitted parallel boiler, Fowler tender and cowl over chimney, but deflectors not fitted
- 24068 LMS 6133 *The Green Howards* late 40's L3/4f working express passenger, rebuilt but without deflectors
- 24069 LMS 6135 *The East Lancashire Regiment* late 30's R3/4f shed view, fitted parallel boiler, deflectors and Stanier tender
- 24070 LMS 6136 *The Border Regiment* late 30's L3/4f Crewe Works Yard, fitted parallel boiler, deflectors and Stanier tender
- 24071 LMS 6138 London Irish Rifleman late 30's L3/4f shed view, fitted parallel boiler, deflectors and Fowler tender
- 24072 LMS 6138 Fury 1928/9 R3/4f Chalk Farm Station, fitted parallel boiler and Fowler tender, but without defelctors
- 24073 LMS 6142 *Lion* early 30's RHS shed view, fitted parallel boiler, deflectors and Stanier tender 24074 LMS 6143 *Mail* late 20's R3/4f shed view, fitted parallel boiler and Fowler tender, but without
- 24075 LMS 6144 *Honorable Artillery Company* late 30's LHS shed view, fitted parallel boiler, deflectorsl; tender not visible
- 24076 LMS 6147 *Courier* early 30's R3/4f shed view, fitted parallel boiler, deflectors and Fowler tender 24077 LMS 6147 *Courier* late 20's R3/4f shed view, fitted parallel boiler and Fowler tender, but without deflectors
- 24078 LMS 6148 *The Manchester Regiment* late 30's L3/4f yard portrait, fitted parallel boiler, deflectors and Stanier tender
- 24079 LMS 6150 *The Life Guardsman* late 30's RHS shed view, fitted parallel boiler, deflectors and Fowler tender
- 24080 LMS 6151 *The Royal Horse Guardsman* late 40's L3/4f Camden Shed, fitted parallel boiler, deflectors and Stanier tender
- 24081 LMS 6155 *The Lancer* early 30's L3/4f station view (ScR) heading express, fitted parallel boiler and Fowler Tender but lacking deflectors
- 24082 LMS 6157 *The Royal Artilleryman* late 30's L3/4f Camden Shed, fitted parallel boiler, deflectors and Fowler tender
- 24083 LMS 6157 *The Royal Artilleryman* late 30's R3/4f lineside view, heading express passenger, fitted parallel boiler, deflectors and Stanier tender
- 24084 LMS 6158 *The Loyal Regiment* 1940's R3/4f lineside view (London Suburbs) on express, fitted parallel boiler, deflectors and Stanier tender
- 24085 LMS 6161 The King's Own early 30's L3/4f shed view, fitted parallel boiler and Fowler tender
- 24086 LMS 6163 *Civil Service Rifleman* early 30's L3/4f shed view parallel boiler deflectors with Fowler tender, but lacking deflectors
- 24087 LMS 6164 *The Artists' Rifleman* late 30's RHS station view, fitted parallel boiler, deflectors and Stanier tender
- 24088 BR 46101 Royal Scots Grey c1960 R3/4f Euston Station Rebuilt with deflectors fitted
- 24089 BR 46102 *Black Watch* late 50's R3/4f Perth Station heading express passenger. Rebuilt with deflectors fitted
- 24090 BR 46110 *Grenadier Guardsman* c1962 L3/4r station view possibly Crewe. Rebuilt with deflectors fitted
- 24091 BR 46112 Sherwood Forester c1948/9 LHS shed view Rebuilt no deflectors fitted
- 24092 BR 46113 *Cameronian* c1948/9 RHS shed view, fitted parallel boiler deflectors and Stanier tender
- 24093 PRES 46115 Scots Guardsman ukn R3/4f on KWVR Rebuilt with deflectors fitted
- 24094 BR 46115 Scots Guardsman c1965 L3/4f shed view, rebuilt with deflectors fitted and yellow cab stripe

- 24507 BR 46117 Welsh Guardsman c1954 L3/4f shed view Rebuilt with deflectors fitted (G Hine)
- 24095 BR 46118 Royal Welch Fusilier c1954 L3/4f shed view Rebuilt with deflectors fitted
- 24096 BR 46119 *Lancashire Fusilier* c1954 R3/4f Watford Junction heading up express. Rebuilt with deflectors fitted
- 65106 BR 46120 *Royal Inniskilling Fusilier* c1951/2 R3/4f Stockport, approaching on up London express, rebuilt fitted with deflectors (EB Trotter)
- 24585 BR 46130 *The West Yorkshire Regiment* c1954 L3/4f passing Northchurch Signal Box heading express (Frank Saunders)
- 24097 BR 46130 *The West Yorkshire Regiment* c1954 R3/4f backing out of Euston. Rebuilt with deflectors fitted
- 24587 BR 46134 *The Cheshire Regiment* c1960 RHS Front end view of loco back to nameplate (Frank Saunders)
- 24098 BR 46134 The Cheshire Regiment c1948/9 LHS shed view fitted parallel boiler, deflectors and Stanier tender
- 24099 BR 46137 *The Prince of Wales Volunteers* c1948/9 R3/4f shed view fitted parallel boiler, deflectors and Stanier tender
- 24100 BR 46137 *The Prince of Wales Volunteers* c1953 R3/4f Watford Junction heading express passenger, fitted parallel boiler, deflectors and Stanier tender
- 65104 BR 46138 The London Irish Rifleman c1950 L3/4f Wigan, approaching on express, rebuilt foitted with deflectors (EB Trotter)
- 24101 BR 46141 *The North Staffordshire Regt* c1954 R3/4f Watford Junction heading express passenger. Rebuilt with deflectors fitted
- 24102 BR 46144 *Honourable Artillery Company* c1954 R3/4f Euston Station Rebuilt with deflectors fitted
- 24103 BR 46145 The Duke of Wellingtons Regiment c1948/9 R3/4f Camden Shed Rebuilt no deflectors fitted
- 24104 BR 46148 *The Manchester Regiment* c1950 L3/4f Willesden Shed fitted parallel boiler, deflectors and Stanier tender
- 24105 BR 46150 *The Life Guardsman* c1954 L3/4f Watford Junction heading down express. Rebuilt with deflectors fitted
- 24478 BR 46152 The Kings Dragoon Guardsman c1954 L3/4f lineside, heading express passenger
- 24106 BR 46156 *The South Wales Borderers* c1948/9 R3/4f shed view, fitted parallel boiler, deflectors and Stanier tender
- 24107 BR 46162 *Queens Westminster Rifleman* 1948 L3/4f Old Oak Common Shed Rebuilt no deflectors fitted
- 24108 BR 46162 Queens Westminster Rifleman 1948 L3/4r Old Oak Common Shed Rebuilt no deflectors fitted
- 24109 BR 46164 The Artists' Rifleman c1954 R3/4f backing out of Euston, rebuilt with deflectors fitted
- 24110 BR 46164 *The Artists' Rifleman* c1954 L3/4f on Rugby League Special with headboard 'Up for the Cup. Come on Barrow' W536. Rebuilt with deflectors
- 24586 BR 46164 *The Artists' Rifleman* c1955 R3/4f Watford Junction heading Rugby League Special with headboard 'Up for the Cup. Come on Barrow' W536. Rebuilt with deflectors (Frank saunders)
- 24111 BR 46154 *The Hussar* 1948 L3/4f on SR in London Suburbs; rebuilt but lacking deflectors and WD tender fitted
- 24588 BR ukn c1960 R3/4f two Royal Scots on Willesden Shed (Frank Saunders)

# **High Pressure Experimental 4-6-0 FURY**

- 24112 LMS 6399 Fury early 30's L3/4f Derby Works Paint Shop
- 24113 LMS 6399 Fury early 30's R3/4f Derby Works Paint Shop

# STANIER PRINCESS ROYAL 4-6-2



# LMS 6205 Princess Victoria at Camden in late 1930s (24118)

- 24114 LMS 6200 The Princess Royal c1946/7 R3/4f shed view
- 24115 LMS 6201 Princess Elizabeth c1946/7 R3/4f shed view
- 24116 LMS 6203 Princess Margaret Rose late 30's L3/4f Crewe North Shed
- 24117 LMS 6204 Princess Louise late 30's L3/4f shed view
- 24118 LMS 6205 Princess Victoria late 30's R3/4f Camden Shed
- 24119 LMS 6207 Princess Arthur of Connaught 1935 R3/4f Crewe North Shed
- 24120 LMS 6210 Lady Patricia late 30's L3/4f shed view
- 24121 LMS 6212 Duchess of Kent c1935/6 L3/4f Shrewsbury Station, fitted with non-standard smoke box door
- 24122 LMS 6202 late 30's L3/4r Crewe Works Erecting Shop
- 24123 BR 46201 Princess Elizabeth c1954 R3/4f shed view
- 24124 BR 46201 Princess Elizabeth c1959 R3/4f portrait view, standing light engine
- 24125 BR 46205 Princess Victoria c1954 R3/4f Euston Station, heading 'Merseyside Express'
- 24589 BR 46207 (Princess Arthur of Connaught) c1961 L3/4f Willesden Shed stored (Frank Saunders)
- 24126 BR 46208 Princess Helena Victoria c1954 L3/4f shed view
- 24127 BR 46209 Princess Beatrice c1954 RHS shed view
- 24128 BR 46209 Princess Beatrice c1954 R3/4f Euston Station heading 'Merseyside Express'
- 24129 BR 46209 Princess Beatrice c1954 R3/4f Euston Station heading 'Merseyside Express'
- 24130 BR 46210 Lady Patricia c1954 L3/4f Camden Shed? Engine only
- 24479 BR 46210 (Lady Patricia) GW c1961 L3/4f shed view stored
- 24131 BR 46211 Queen Maud c1954 R3/4f Euston Station heading 'Merseyside Express'
- 24132 BR 46211 Queen Maud c1954 R3/4f backing out of Euston heading 'Merseyside Express'
- 24133 BR 46211 Queen Maud c1952 R3/4f Camden Shed
- 24134 BR 46212 Duchess of Kent c1950 R3/4f shed view

# **STANIER CORONATION 4-6-2**

- 24135 LMS 6220 Coronation late 30's L3/4f lineside heading express; Streamlined
- 60771 LMS 6221 Queen Elizabeth late 1930s R3/4f heading Royal Scot; Streamlined (neg blurred)
- 24136 LMS 6222 Queen Mary late 30's R3/4f lineside heading express; Streamlined
- 24137 PRES 6229 *Duchess of Hamilton* c1966/7 R3/4f Birmingham (Snow Hill), preserved en-route to static display
- 24138 LMS ukn late 30's R3/4f in open country heading express; Streamlined
- 24139 BR 46223 Princess Alice c1952 L3/4f near Preston heading express passenger, in blue livery



LMS 6220 Coronation, circa late 1930s (24135)

```
24140 BR 46227 Duchess of Devonshire c1950 L3/4f Camden Shed
24141 BR 46230 Duchess of Buccleuch c1950 R3/4f Glasgow Central
24142 BR 46234 Duchess of Abercorn c1950 RHS shed view, black livery
24480 BR 46235 City of Birmingham c1962 L3/4f passing Beattock North signal box
24143 BR 46236 City of Bradford c1954 R3/4f backing out of Euston, green livery
24144 BR 46238 City of Carlisle c1962 L3/4f Willesden Shed
24145 BR 46240 City of Coventry c1962 L3/4f Willesden Shed, red livery
24146 BR 46242 City of Glasgow c1954 L3/4f shed view, red livery
24147 BR 46242 City of Glasgow c1954 R3/4f Euston Station
24148 BR 46244 King George VI c1963/4 L3/4f shed view
24508 BR 46245 City of London c1952 R3/4f shed view (G Hine)
24149 BR 46248 City of Leeds c1950 L3/4f Euston Station
24590 BR 46254 City of Stoke-on-Trent c1954 R3/4f Watford Junction heading up 'Royal Scot' (Frank
Saunders)
24591 BR 46254 City of Stoke-on-Trent 1954 L3/4f Slough heading 'Cornish Riviera', (Frank Saunders)
poor negative
```

# **IVATT Class 2 2-6-0**

```
24152 LMS 6418 c1947 R3/4f Newton Heath Shed
24153 BR 46403 c1954 R3/4f shed view
24154 BR 46403 c1954 R3/4f possibly Kettering Station
24481 BR 46415 c1960 L3/4f Goole Shed
24155 BR 46418 c1964 L3/4f shed view
24156 BR 46424 c1962 L3/4f Willesden Shed
24482 BR 46430 c1956 L3/4f Stoke Shed
24157 BR 46437 c1963 L3/4f working LCGB special
24158 BR 46443 c1963 L3/4f working class K Freight
24159 BR 46443 c1954 L3/4f heading SLS Special. M952
24160 BR 46451 c1954 L3/4f coupling up to ecs in yard
24161 BR 46457 c1957 R3/4f shed view
24162 BR 46459 c1959 R3/4f Bescot Shed
24163 BR 46460 c1954 L3/4f at Branch Terminus heading 3 coach local; fitted with cow-catchers
```

24150 BR 46254 *City of Stoke-on-Trent* c1962 L3/4f shed view Blue livery 24151 BR 46255 *City of Hereford* c1962 R3/4f Carlisle Station Red livery

24592 BR ukn c1954 R3/4f lineside heading up 'Shamrock Express' (Frank Saunders)



# 46460 c1954 (24163)

- 24164 BR 46463 c1954 R3/4f Dundee Tay Bridge Shed
  24165 BR 46475 c1954 L3/4r yard portrait
  24166 BR 46499 c1962 R3/4f Derby Station South end pilot
  24167 BR 46502 c1962 L3/4f Derby Station South end pilot
  24168 BR 46504 c1952 L3/4f Swindon Works Yard
  24169 BR 46506 c1965 L3/4f shed view
  24170 BR 46509 c1954 L3/4f Oswestry Station
  24171 BR 46510 c1962 LHS yard view
  24172 BR 46511 c1960 L3/4f Oswestry Station
  24173 BR 46513 c1962 R3/4f Oswestry Shed
  24174 BR 46514 c1962 R3/4f Oswestry Shed
  24175 BR 46515 c1954 R3/4f Oswestry Station
  24176 BR 46517 c1964/5 HO shed view
  24177 BR 46519 c1960 R3/4f shed view
  24178 BR 46521 c1954 R3/4f station view, standing light engine
  - KITSON / BR 0-4-0ST
- 24184 LMS 1543 early 30's LHS shed view, interior of roundhouse
- 24185 LMS 1544 early 30's L3/4f shed view

24179 LMS 46522 c1964 R3/4f Derby Shed 24180 LMS 46525 c1962 L3/4f shed view 24181 LMS 46525 c1954 L3/4f shed view

24183 PRES 6441 ukn R3/4f yard view

- 24186 LMS 7000 late 30's R3/4r shed view, interior of roundhouse
- 24187 BR 47003 c1964 LHS Swansea East Dock Shed

24182 LMS 46526 c1957 R3/4f Swindon Works Yard

24483 BR 47005 c1955 L3/4f Birkenhead Shed

# FOWLER 0-6-0T (Dock Tank)


- 24188 LMS 11270 early 30's L3/4f shed view
- 24189 LMS 11271 early 30's L3/4r shed view
- 24190 LMS 11271 early 30's LHS shed view

- 24191 LMS 11274 early 30's LHS shed view
- 24192 LMS 7109 late 30's LHS yard view shunting
- 24484 BR 47163 c1960 L3/4f Greenock Shed

# **SENTINELS**

- 24193 LMS 7162 early 30's side yard portrait
- 24194 LMS 7163 early 30's side yard portrait COPY NEGATIVE
- 24195 LMS 7164 early 30's side yard portrait
- 24196 LMS 7192 early 30's F3/4 shed view

# **FOWLER 3F 0-6-0T**



#### LMS 7491 circa late 1930s (24230)

- 24197 LMS 16407 early 30's RHS shed view
- 24198 LMS 16410 early 30's L3/4f shed view
- 24199 LMS 16422 early 30's L3/4f yard portrait
- 24200 LMS 16424 late 20's R3/4f shed view
- 24201 LMS 16436 early 30's R3/4f station view standing light engine; carrying target 668
- 24202 LMS 16456 early 30's L3/4f station view at head of coaching stock
- 24203 LMS 16514 early 30's LHS shed view
- 24204 LMS 16516 early 30's R3/4f shed view
- 24205 LMS 16536 early 30's LHS shed view
- 24206 LMS 16550 early 30's L3/4f shed view
- 24207 LMS 16565 early 30's RHS yard view shunting
- 24208 LMS 16570 early 30's L3/4f yard view shunting NEG BLURRED
- 24209 LMS 16602 early 30's L3/4f shed view
- 24210 LMS 16620 early 30's L3/4f Glasgow St. Enoch Shed
- 24211 LMS 16647 early 30's R3/4f shed view
- 24212 LMS 16685 early 30's R3/4f shed view
- 24213 LMS 16739 early 30's R3/4f shed view
- 24214 LMS 16741 early 30's RHS shed view
- 24215 LMS 16760 early 30's L3/4f shed view
- 24216 LMS 7101 c1935 R3/4f lineside view heading freight; carrying square discs instead of headlamps
- 24217 LMS 7101 c1935 L3/4f Kentish Town Shed
- 24218 LMS 7145 c1935 LHS shed view

```
24219 LMS 7266 late 40's R3/4f Derby Shed
24220 LMS 7294 late 30's RHS shed view
24221 LMS 7300 c1935 L3/4f lineside view, heading local passenger
24222 LMS 7306 c1946/7 RHS Devons Road Shed
24223 LMS 7354 c1946/7 L3/4f Camden Shed
24224 LMS 7355 c1946/7 R3/4f Willesden Shed
24225 LMS 7364 c1946/7 L3/4f Aston Shed
24226 LMS 7369 late 30's L3/4f working freight
24227 LMS 7369 late 30's L3/4f shed view
24228 LMS 7411 c1946/7 RHS Devons Road Shed
24229 LMS 7427 c1946/7 R3/4f station view at head of coaching stock
24230 LMS 7491 late 30's L3/4f lineside view heading local passenger, on LNER GN section
24231 LMS 7492 c1946/7 L3/4f Devons Road Shed
24232 LMS 7493 c1946/7 R34/f yard view shunting
24233 LMS 7550 c1948/9 L3/4f shed view
24234 LMS 7575 c1946/7 L3/4f shed view
24235 LMS 7599 c1946/7 RHS yard view shunting
24236 LMS 7629 late 30's L3/4f Derby Shed
24237 LMS 7630 late 30's RHS yard view shunting
24238 LMS 7645 c1946/7 R3/4f Kentish Town Shed
24239 LMS 7649 c1946/7 R3/4f possibly Bow Works Yard
24240 BR 47276 c1962 L3/4f Bromsgrove Shed
24509 BR 47279 c1957/8 R3/4f shed view (G Hine)
24485 BR 47289 c1967 LHS Buttigieg's Scrap Yard Newport
24241 BR 47293 c1965 R3/4f Lostock Hall Shed
24242 BR 47294 c1956 R3/4f Bescot Shed
24243 BR 47300 c1950 R3/4f Plaistow Shed
24244 BR 47306 1958 L3/4f Stratford Shed
24245 BR 47314 c1966 LHS Lostock Hall Shed
24246 BR 47336 c1965 LHS Lostock Hall Shed
24247 BR 47341 c1962 L3/4f Willesden Shed
24248 BR 47342 c1960 R3/4f Willesden
24249 BR 47355 c1962 R3/4f shed view
24250 BR 47383 c1966 R3/4f shed view
24486 BR 47403 c1954 L3/4f Carlisle Citadel
24593 BR 47425 c1954 R3/4f Lickey Incline banking 44580 also in frame (see 4F list) (Frank Saunders)
24251 BR 47433 c1950 L3/4f shed view
24252 BR 47445 ukn R3/4f sold out of BR service
24253 BR 47472 c1966 LHS Lostock Hall Shed
24254 BR 47482 c1964 R3/4f Crewe South Shed
24255 BR 47500 c1962 R3/4f shed view
24256 BR 47501 c1954 R3/4f Willesden Shed
24594 BR 47502 c1954 R3/4r Bromsgrove Station banking passenger train up Lickey Incline (Frank
saunders)
24257 BR 47531 c1962 L3/4f shed view
24595 BR 47542 c1960 R3/4f Templecombe Shed (Frank Saunders)
24258 BR 47542 c1954 R3/4f shed view
24259 BR 47552 c1954 R3/4f shed view
24260 BR 47558 c1954 LHS shed view
24261 BR 47592 c1964 L3/4f Crewe Works Yard
24262 BR 47641 c1962 R3/4f shed view
```

24263 BR 47671 c1960 R3/4f Euston Station

# BEYER-GARRATT 2-6-6-2T



# LMS 4994 at Wellingborough in the early 1930s (24275)

- 24264 LMS 4970 early 30's L3/4f shed view 24265 LMS 4972 early 30's LHS shed view 24266 LMS 4974 25.8.35 L3/4f Cricklewood Shed 24267 LMS 4974 early 30's L3/4f works view 24268 LMS 4976 early 30's L3/4r lineside view, passing at head of Class J freight 24269 LMS 4977 early 30's R3/4f Crewe Works Yard 24270 LMS 4981 25.8.35 L3/4f Cricklewood Shed, 4996 alongside 24271 LMS 4982 25.8.35 R3/4f Cricklewood Shed 24272 LMS 4984 early 30's R3/4r shed view 24273 LMS 4987 early 30's R3/4f Cricklewood Shed 24274 LMS 4992 early 30's R3/4f shed view 24275 LMS 4994 early 30's RHS Wellingborough Shed 24276 LMS 4998 early 30's L3/4f shed view 24277 LMS 4999 11.8.28 R3/4f up Class J freight near Elstree (R.A Wheeler negative 752) 24278 LMS 7970 c1946/7 R3/4r lineside, heading Class K mineral empties 24279 LMS 7971 late 30's LHS shed view 24280 LMS 7981 c1946/7 L3/4f Cricklewood Shed 24281 LMS 7988 c1946/7 R3/4r lineside, heading Class K mineral empties 24282 LMS 7994 c1946/7 R3/4r lineside, heading Class K mineral empties 24283 LMS 7998 c1946/7 R3/4r shed view 24284 BR 47974 c1948/9 L3/4r lineside, heading Class J passing
- 24285 BR 47979 c1948/9 R3/4r shed view
- 24286 BR 47984 c1948 R3/4r Crewe Works Yard, outside Paint Shop
- 24487 BR 47992 c1954 R3/4f shed view
- 24488 BR 47992 c1954 R3/4f shed view

# **STANIER 8F 2-8-0**

- 24287 LMS 8002 c1946/7 L3/4f lineside view heading Class H passing 24288 LMS 8004 25.8.35 L3/4f roundhouse Willesden Shed 24289 LMS 8005 25.8.35 L3/4f roundhouse Willesden Shed
- 24290 LMS 8023 late 30's R3/4f station view, passing at head of Class J freight
- 24291 LMS 8035 late 30's R3/4f shed view



# LMS 8282 circa 1948 (24303)

```
24431 LMS 8058 c1938-40 L3/4f Stanton Gate, heading down mineral empties
24292 LMS 8073 late 30's L3/4f shed view
24293 LMS 8078 c1948 L3/4f Kensington Olympia, heading freight off SR
24294 LMS 8081 late 30's R3/4f lineside view, passing at head of Class J freight
24295 LMS 8101 late 30's R3/4f Clapham Junction Station, heading Class F Freight
24296 LMS 8112 c1946/7 L3/4f shed view
24297 LMS 8124 c1946/7 R3/4f on SR, heading Class F Freight
24298 LMS 8138 late 30's RHS lineside, heading freight train
24299 LMS 8159 late 30's L3/4f shed view
24300 LMS 8180 c1946/7 R3/4f Elstree Station, passing at head of Class J freight
24301 LMS 8194 late 30's L3/4f shed view VERY DENSE NEG
24302 LMS 8221 c1946/7 R3/4f Elstree Station, passing at head of Class J freight
24303 LMS 8281 c1948 L3/4f lineside, heading Class F Freight
24304 LMS 8332 c1946/7 L3/4f Kentish Town Shed
24305 LMS 8334 c1946/7 R3/4f Elstree Station, heading Class J passing
24306 LMS 8362 c1946/7 L3/4f lineside, heading Class F Freight
24307 LMS 8368 c1946/7 RHS shed view
24308 LMS 8378 c1946/7 L3/4f shed view
24309 LMS 8428 c1946 L3/4f Old Oak Common Shed
24310 LMS 8476 c1947 R3/4f Clapham Junction Station, heading Class F Freight
24311 LMS 8541 c1946/7 L3/4f shed view
24312 LMS 8671 c1947 L3/4r shed view, loco only no tender in view
24313 LMS 8678 c1947 R3/4f Elstree Station, passing at head of Class J freight
24314 BR 48002 c1950-2 R3/4f shed view, loco only no tender in view
24315 BR 48005 c1965 L3/4f passing Mirfield Shed, heading Class F Freight
24316 BR 48055 c1962 R3/4f lineside view, passing at head of Class H freight
24317 BR 48062 c1965/6 R3/4f Rose Grove Shed
24318 BR 48067 c1960 R3/4f Farnley Junction Shed??
24319 BR 48070 c1965 RHS Mirfield Shed
24320 BR 48075 c1965 R3/4f Mirfield Shed
24321 BR 48077 c1962 L3/4f Willesden Shed
24322 BR 48080 c1965 R3/4f lineside, heading Class F Freight
24323 BR 48081 c1965/6 R3/4f lineside, light engine
24324 BR 48106 c1965/6 L3/4f shed view
24325 BR 48126 c1960 L3/4f lineside, view heading Class F Freight
24326 BR 48130 c1960 R3/4f Royston Shed
24596 BR 48134 c1962 R3/4r Willesden Shed (Frank Saunders)
```

```
24327 BR 48136 c1965/6 R3/4f lineside, heading Class F Freight
24328 BR 48136 c1965/6 R3/4f lineside, heading Class F Freight
24329 BR 48142 c1966 RHS shed view
24330 BR 48146 c1962 R3/4f shed view
24331 BR 48154 c1965/6 L3/4f lineside, heading Class F Freight
24332 BR 48158 c1962 R3/4f lineside, light engine; loco fitted with snowplough
24333 BR 48158 c1965 R3/4f lineside, heading Class F Freight; loco fitted with snowplough
24334 BR 48160 c1964 R3/4f lineside, heading Class H passing
24335 BR 48166 c1965 R3/4f passing Mirfield Shed, heading Class F Freight
24489 BR 48167 c1960 R3/4f lineside, passing at head of Class H freight
24336 BR 48167 c1968 R3/4f Rose Grove Shed
24337 BR 48167 c1967/8 L3/4f lineside, passing at head of Class H freight
24338 BR 48171 c1948 RHS Willesden Shed
24339 BR 48177 c1964 R3/4r shed view
24340 BR 48191 8.68 L3/4f Rose Grove Shed
24341 BR 48197 c1965/6 R3/4f Shireoaks Station
24342 BR 48199 c1965/6 R3/4f lineside, passing at head of Class H freight
24343 BR 48201 c1962 L3/4f Willesden Shed
24344 BR 48217 c1964 R3/4f Eastleigh Shed
24345 BR 48247 c1967/8 L3/4f Rose Grove Shed
24346 BR 48254 1966 L3/4f Westhouses Shed? Fitted with Fowler tender
24347 BR 48265 c1964 L3/4f Low Moor Shed
24348 BR 48265 c1964 L3/4f lineside, passing at head of Class H freight
24597 BR 48266 c1964 L3/4f Oxford Station, passing at head of Class J freight (Frank Saunders)
24349 BR 48267 c1966/7 R3/4f lineside, light engine
24350 BR 48267 c1966/7 L3/4f lineside, passing at head of Class J freight
24351 BR 48276 c1964 L3/4f lineside view, light engine
24352 BR 48279 c1962 R3/4f shed view on SR
24353 BR 48283 c1962 R3/4f lineside, passing at head of Class C freight
24354 BR 48293 c1964/5 L3/4f passing Mirfield Shed, passing at head of Class E freight
24355 BR 48301 c1954 L3/4f shed view
24356 BR 48307 late 60's L3/4f loco in yard with sacked chimney, stored
24357 BR 48310 c1966/7 L3/4f shed view
24358 BR 48340 1968 R3/4f Bolton Shed
24359 BR 48348 1968 L3/4f Rose Grove Shed, withdrawn
24360 BR 48348 c1964 R3/4f lineside, light engine
24361 BR 48348 c1968 R3/4f shed view
24362 BR 48352 c1964 L3/4f Royston Shed
24363 BR 48357 c1965 R3/4f passing Mirfield Shed
24364 BR 48358 c1965 L3/4f platform view obstructing wheels
24365 BR 48365 c1956 R3/4f shed view
24366 BR 48374 c1964 R3/4f lineside, light engine
24367 BR 48382 c1966 L3/4f Mirfield Shed
24368 BR 48384 1968 L3/4f Rose Grove Shed, withdrawn
24369 BR 48384 1968 L3/4f Rose Grove Shed, withdrawn
24370 BR 48392 c1965 R3/4f lineside light engine
24371 BR 48393 c1967/8 L3/4f lineside, heading Class H freight
24372 BR 48393 1968 L3/4f Rose Grove Shed, withdrawn
24373 BR 48393 c1967/8 RHS Rose Grove Shed
24374 BR 48394 c1964 R3/4f shed view
24598 BR 48397 c1959 L3/4r Feltham Shed (Frank Saunders)
24375 BR 48399 c1964 L3/4f lineside, light engine; fitted with snow plough
24376 BR 48400 c1968 R3/4f Rose Grove Shed
24377 BR 48400 c1968 L3/4f Rose Grove Shed
24378 BR 48420 c1955/6 R3/4f lineside on WR, heading Class F freight
24379 BR 48423 c1967/8 R3/4f Rose Grove Shed
```


24380 BR 48434 c1962 R3/4f shed view

```
24381 BR 48436 c1956 R3/4f lineside on WR, heading parcels train
24382 BR 48436 c1956 R3/4f yard view on WR, running light engine
24383 BR 48436 c1957 L3/4f Exeter St Davids, heading westbound Class H freight
24384 BR 48438 c1966 L3/4r possibly Preston
24385 BR 48439 c1964 R3/4f lineside, light engine
24599 BR 48445 c1964/5 R3/4f lineside view, heading Class H freight (Frank Saunders)
24386 BR 48445 c1966 L3/4f Lostock Hall Shed
24387 BR 48448 1968 R3/4f Rose Grove Shed, withdrawn
24388 BR 48449 c1954 L3/4f shed view
24389 BR 48451 1968 L3/4f Rose Grove Shed, withdrawn
24390 BR 48451 c1967/8 L3/4f lineside, heading Class F freight
24391 BR 48463 c1954 L3/4f shed view
24392 BR 48469 c1965/6 L3/4f lineside, heading Class F freight
24393 BR 48470 c1966 R3/4f shed view
24620 BR 48471 c1954 L3/4f Swindon Station, heading westbound Class H freight (G Hine)
24394 BR 48473 c1964 L3/4f shed view
24395 BR 48493 1968 L3/4f Rose Grove Shed
24396 BR 48510 c1965 R3/4f lineside, on freight
24397 BR 48519 1968 L3/4f Rose Grove Shed, withdrawn
24398 BR 48519 c1967/8 L3/4f lineside, heading Class F Freight
24399 BR 48540 c1965 R3/4f lineside, running light engine
24400 BR 48546 c1965 L3/4f Mirfield Shed
24401 BR 48555 c1954 L3/4f shed view
24402 BR 48610 c1954 R3/4f double heading LNER J39 0-6-0 on Class K freight
24403 BR 48637 c1966 L3/4f lineside, heading Class E Freight
24404 BR 48652 c1967/8 R3/4f station view, heading MRTS special 1Z77
24405 BR 48664 c1965 R3/4f lineside heading, Class F Freight
24406 BR 48665 c1968 L3/4f Rose Grove Shed
24407 BR 48666 c1967/8 R3/4f Rose Grove Shed
24600 BR 48671 c1954 R3/4f running tender first on freight (Frank Saunders)
24408 BR 48676 c1965/6 R3/4f platform view obstructing wheels
24409 BR 48679 c1965/6 L3/4f Lostock Hall Shed
24410 BR 48684 c1966/7 R3/4f lineside heading Class E Freight
24411 BR 48684 c1966/7 L3/4f shed view
24412 BR 48688 c1954 L3/4f shed view
24413 BR 48693 c1964 R3/4f shed view
24414 BR 48702 c1965/6 R3/4f lineside, heading Class F Freight
24415 BR 48703 c1967/8 R3/4f passing Mirfield Shed, heading Class F Freight
24416 BR 48703 c1967 R3/4f shed view
24417 BR 48706 c1966 R3/4f working Great Western Society passenger special
24418 BR 48707 c1966/7 R3/4f shed view
24419 BR 48715 c1968 L3/4f shed view
24420 BR 48721 c1967 R3/4f Royston Shed
24421 BR 48730 c1968 L3/4f Rose Grove Shed
24422 BR 48751 c1966 L3/4f Stockport Shed
24423 BR 48751 c1966 R3/4f lineside light engine
24424 BR 48751 c1966 R3/4f lineside, double heading 9F on Class C oil-train
24425 BR 48765 c1965 L3/4f shed view
24426 BR 48765 c1968 R3/4f Lostock Hall Shed
24427 BR 48768 c1966/7 R3/4f next to Heaton Lodge Junction signal box
24428 BR 48773 c1966/7 R3/4f lineside, heading Class F freight; yellow stripe on cab
24429 BR 48773 1968 L3/4f standing at head of special 1L 43
24430 BR 481x1 c1967 L3/4f passing Mirfield Shed, heading Class H freight 8X60
24490 BR ukn c1968 L3/4f Rose Grove Shed
```

# **FOWLER 7F 0-8-0**

- 24432 LMS 9504 early 30's L3/4f shed view
- 24433 LMS 9508 early 30's L3/4f shed view
- 24434 LMS 9518 late 30's L3/4f lineside, heading Class J mineral
- 24435 LMS 9528 late 30's L3/4f shed view
- 24436 LMS 9537 c1946/7 R3/4f station view, heading Class J mineral
- 24437 LMS 9547 late 30's L3/4f shed view
- 24438 LMS 9548 early 30's R3/4f shed view
- 24439 LMS 9555 late 30's L3/4f shed view
- 24440 LMS 9560 early 30's L3/4f shed view
- 24441 LMS 9572 c1945/6 L3/4f shed view
- 24442 LMS 9599 c1945/6 L3/4f shed view COPY NEGATIVE
- 24443 LMS 9637 late 30's L3/4f shed view
- 24444 LMS 9668 early 30's L3/4f shed view
- 24445 LMS 9673 early 30's L3/4f standing light engine; fitted with feed-water apparatus
- 24446 LMS 9674 early 30's L3/4f shed view, fitted with feed-water apparatus
- 24618 BR 49602 c1954 R3/4f shed view
- 24619 BR 49624 early 50's LHS shed view

# **DIESELS**



12030 English Electric 0-6-0 c1948 to 1950 (45133)

- 45113 BR 10000 English Electric Co-Co c48 Brighton
- 45114 BR 10000 English Electric Co-Co c54 Euston
- 45115 LMS 10000 English Electric Co-Co c47
- 45116 BR 10000 English Electric Co-Co c59 Euston
- 45117 BR 10000 English Electric Co-Co c62 Willesden Shed
- 45118 BR 10000 English Electric Co-Co c60
- 45119 BR 10001 English Electric Co-Co c62
- 45100 LMS 1831 0-6-0 ukn Derby Works
- 45101 LMS 1831 0-6-0 ukn
- 45102 LMS 7054 Hunslet 0-6-0 14.7.35 Holbeck Shed
- 45103 LMS 7054 Hunslet 0-6-0 ukn

- 45104 LMS 7058 Armstrong Whitworth 0-6-0 25.8.35 Willesden Shed in roundhouse
- 45105 LMS 7058 Armstrong Whitworth 0-6-0 ukn
- 45106 LMS 7069 0-6-0 23.2.36 Crewe
- 45107 LMS 7070 0-6-0 ukn
- 45108 LMS 7073 0-6-0 ukn
- 45109 LMS 7078 English Electric 0-6-0 ukn
- 45110 LMS 7081 English Electric 0-6-0 ukn
- 45111 LMS 7082 English Electric 0-6-0 ukn
- 45112 LMS 7116 English Electric 0-6-0 ukn
- 45132 BR 12009 LMS 0-6-0 c54
- 45133 BR 12030 LMS 0-6-0 c1948-1950 R3/4f shed view
- 45134 BR 12031 LMS 0-6-0 c1948-1950 RHS broadside, shed view
- 45135 BR 12068 BR class 11 0-6-0 c62 Cricklewood Shed